



ILVE have been building beautiful range cookers and appliances since 1952. Based near Venice, ILVE supply cookers all over the world and the name is synonymous with quality, style and the very best in cooking technology.

All ILVE ovens are A rated for efficiency and are built using only the finest materials.

Your investment in an ILVE cooker means that you can relax and enjoy your appliance for many years to come.




ILVE appliances are exclusively supplied in the UK by KitchenEx Limited.

0845 548 3130 office@kitchenex.co.uk www.ilveappliances.co.uk



The best kept secret in range cooking	6
ILVE range cookers	8
Unique ILVE features	10
ILVE hob configurations	12
ILVE oven functions	14
Roma Collection	18
Milano Collection	32
Majestic Roma Collection	46
Majestic Milano Collection	54
Moderna Collection	62
Ultimo Collection	66
Built in ovens	70
Built in hobs	80
Hoods	94
Accessories	100





# The best kept secret in range cooking...

ILVE have been creating high quality, beautiful range cookers for over 50 years. ILVE range cookers are built to endure everyday life with specially crafted, robust characteristics that are designed to withstand the test of time. Created with the passionate cook in mind, ILVE range cookers are packed full of the latest cooking technologies and innovative features to help to ensure that cooking at home is always a pleasure.

- A Rich Heritage ILVE range cookers have been hand built near Venice by the same family run factory since 1952. ILVE range cookers are characterised by their classic Italian style drawing on both traditional influences and contemporary design qualities
- Innovative Technology ILVE are constantly working to add new technology to their full range of appliances. Since introducing the teppanyaki style Fry Top in the 90's, ILVE has continued to add innovative new features such as microwaves in twin range cookers, dual fuel gas hob tops with 2 induction zones and unique oven temperature control.
- Energy Efficient ILVE ovens are A rated for energy efficiency with triple glazed doors and innovative energy saving features
- Finest Components Each cooker is hand crafted using only the finest stainless steel, durable cast-iron pan supports and specially designed brass gas burners – developed to endure long cooking periods.
- Dedicated Service Each ILVE cooker is supplied with a 2 year warranty for parts and labour as standard. We have a nationwide team of engineers and a dedicated UK based customer service team.



# E3 Precision Temperature Control

ILVE's Premium Collection of range cookers now feature the latest technology in oven temperature control. The oven temperature is now digitally adjusted in precise, 5°C increments from 30°C to 300°C.



# Colour Matching Service for Range Cookers

ILVE's premium collection of range cookers now have the ability to be colour matched to one of over 200 RAL custom colour choices, giving you freedom to create your perfect range cooker.

# The ILVE Premium Collection of range cookers comprises of 3 core styles, Roma, Milano and Majestic.



# Roma

The Roma range encapsulates modern Italian styling with crisp, clean lines and a contemporary stainless steel trim. The Roma range suits any kitchen design and is available with solid doors in select widths.



# Milano

The Milano range symbolises traditional Italian flair with embellished handles and controls and an increased selection of colours. Milano range cookers can be designed with either chrome, brass or antique bronze trim.

# Majestic

The Majestic range is comprised of 2 styles; Majestic Roma and Majestic Milano.





# **Majestic Roma**

The Majestic Roma has a contemporary style, with modern stainless steel handles and controls and a wide choice of colour options.

# **Majestic Milano**

The Majestic Milano is traditionally styled, with embellished handles and controls, a choice of trim finishes including chrome, brass and antique bronze and unique shaped feet.

# **ILVE** range cookers

150cm	120cm	120cm	120cm	110cm	100cm	
150011	60/60	70/40	90/30	XG	XG	

# Roma



# Milano



# **Majestic Roma**



# **Majestic Milano**





100cm	90cm	90cm	80cm	<b>76</b> cm	70cm	70cm	60cm
Twin	Twin	Single	Single	Single	Twin	Single	Single

# Roma



# Milano



# Majestic Roma



# Majestic Milano





<b>陈</b> 志	
e .e.e	
	• ••••









# **E3** Precision Temperature Control

Renowned for innovative cooking technology throughout the world, ILVE have added advance features to range cookers; features which are usually reserved for the realm of built-in ovens.

The new improved digital temperature control feature has so far been lacking from the range cooker market – no longer do range cooker users have to endure inaccurate cooking conditions.

# Key Features of E3:

- Precision temperature control
- Digital display controls all oven temperatures
- Temperatures range from 30°C to 300°C
- Adjusts in 5°C increments
- Rotary controls adjust each oven

E3 is available on all Roma, Milano, Majestic Roma and Majestic Milano models



# **ILVE** colour matching service

Choose from over 200 RAL CLASSIC colours for hundreds of range cooker possibilities.

ILVE rangecookers can now be colour matched to hundreds of different colour choices as an additional extra. Using the universal RAL colour system, Milano, Roma, Majestic Milano and Majestic Roma range cookers now have the option to be customised to a unique colour choice.

To find out more about the colour matching service, please enquire with your ILVE retailer who will be happy to talk you through the options available.

For a comprehensive list of RAL Classic colours available, please visit the Official RAL Website.

http://www.ralcolor.com/

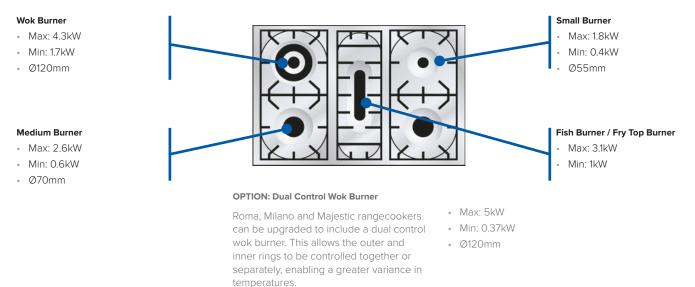
# ILVE Hob Configurations

11111

100

# Gas Hobs

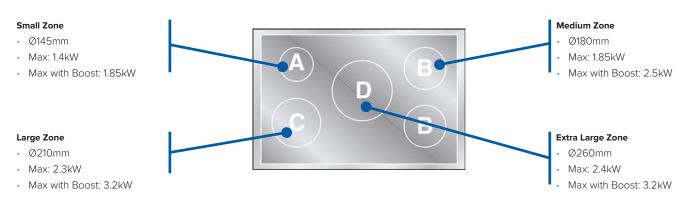
ILVE gas hobs feature Flame Failure Devices and cast iron pan supports as standard. ILVE have also developed their own patented brass burners that provide powerful and efficient heat.



# **Induction Hobs**

ILVE Induction zones offer state of the art performance and are packed full of useful features including a child safety lock, overflow detection and a power boost function.

Induction hobs are as controllable as gas and much more efficient and safer to use than ceramic hobs.



# Options



# Fry top

The Fry Top griddle takes its inspiration from Japanese Teppanyaki style cooking. Made from 8mm thick solid stainless steel, the Fry Top is perfect for cooking breakfasts and stir frying.



# Barbecue

The electric Barbecue features lava stones and allows food to be cooked straight on the cast iron grill area.

• Max: 2.65kW



# Electric Fryer

This handy electric fryer option has a 1kg basket capacity, heat thermostat and removable 2 -2.5 litre capacity oil basin. The electric fryer come equipped with a stainless steel cover when not in use.

# 2-zone Induction

The 2 Zone Induction option allows certain models to have dual fuel hobs. With a digital display, 9 heat levels and a child lock function, the 2 Zone Induction offers optimum versatility on the hob.

- Max: 1.85kW x 2
- Total: 3.7kW

# Coup-de-feu



The large cast iron Coup de Feu uses a gas burner beneath to recreate a traditional French style of cooking by offering concentrated heat in the centre with the coolest area on the outside. This allows several pans to be used at the same time and is perfect for simmering delicate sauces and quickly moving from hot to cool.

• Max: 2.6kW

• Max: 2.3kW

# **ILVE oven functions**





# Pizza Oven

A hot base element and a low grill element mimics a traditional pizza furnace, recreating the perfect conditions to cook fresh pizza.





### Conventional Oven

This setting uses the elements at both the top and bottom, producing varying heat throughout the oven; the programmed heat is in the centre with hotter zones above and below. The conventional oven setting is ideal for fruit cakes and large roast meats such as the Christmas Turkey.



### Slow Cooker

This setting is designed for low temperature cooking for long periods. Coupled with the delayed timer on and off setting, this function works exactly like a traditional slow cooker appliance. Perfect for casseroles.





# **Browning Oven**

This uses the upper element to provide a consistent top heat which is ideal for melting cheese and browning the top of a shepherd's pie.





# **Roasting Oven**

The fan assisted oven uses both the top and bottom elements with the addition of a fan, making this a fierce oven setting. The high temperatures as cooking begins are ideal for searing meat and crisping potatoes whilst oven temperature fall slightly to ensure that moisture is locked inside. Perfect for roasting joints of meat, vegetables and chips.





# Baking Oven

This "true fan" setting is designed specifically for bakers. Using a circular element at the rear of the cooker and a fan, the Baking Oven function works best with two or more oven pans. Hardly any heat is lost when opening the oven door, making it the ideal setting for batch baking cakes and pastries.





# **Quick Start**

The quick start function will bring the oven temperature up to 200°C in just 6 minutes, after which you can switch to your desired cooking function.





# Fanned Grill

This function makes grilling twice as quick by moving heated air around your food. Using the grill pan on a rung lower, the fanned gill cooks food on both sides. The Fanned Grill is perfect for grilling sausages, burgers and kebabs.



# ••• <del>[]</del>

# Standard Grill

A traditional high power electric grill which is best at grilling bread based foods such as toast and crumpets.





# Rotisserie

Using the standard grill and ILVE's specially designed rotisserie spit, the rotisserie function is the perfect way to cook roast birds and joints of meat. The continuously turning spit allows the meat to self-baste and ensures minimal mess.

# **ILVE oven specifications**



# 80cm / 90cm Oven

- Internal Dimensions (cm) : 64 (w) x 35 (h) x 45 (d)
- Capacity : 78.6 litres
- Electric Grill 2.2kW

# **Multifunction Oven**

- Upper Element 0.9kW
- Lower Element 1.5kW
- Circular Element 2.4kW
- QuickStart MAX 3.4kW
  - Rotisserie Spit

# Fan Gas Oven

- Fan Gas Burner 3500W
- Gas Max 2.3kW



# 70cm Oven

- Internal Dimensions (cm) : 54 (w) x 35 (h) x 45 (d)
- Capacity : 67.3 litres
- Electric Grill 2.2kW

### Multifunction 70cm Oven

- Upper Element 0.9kW
- Lower Element 1.5kW
- Circular Element 2.4kW
- QuickStart MAX 3.4kW
- Rotisserie Spit

# Fan Gas 60cm Oven

- Fan Gas Burner 3000W
- Gas Max 2.3kW



# 60cm Oven

- Internal Dimensions (cm) : 44 (w) x 35 (h) x 45 (d)
- Capacity : 53.4 litres
- Electric Grill- 1.6kW

# Multifunction 60cm Oven

• Upper Element - 0.9kW

- Lower Element 1.3kW
- Circular Element 2.4kW
- QuickStart MAX 3.4kW

# Fan Gas 60cm Oven

- Fan Gas Burner 2500W
- Gas Max 1.7kW

# 40cm Oven

- Internal Dimensions (cm) : 36 (w) x 35 (h) x 45 (d)
- Capacity : 43.7 litres
- Electric Grill 1.6kW
- Upper Element 0.85kW
- Lower Element 0.9kW
- 1.9 kW MAX
- Rotisserie Spit

Please note: Supply may vary depending on usage. Please consult a qualified electrician for amperage and specific circuit requirements.



# 30cm Oven

- Internal Dimensions (cm) : 26 (w) x 35 (h) x 45 (d)
- Capacity : 30.8 litres
- Electric Grill 1.5kW
- Upper Element 0.8kW
- Lower Element 0.8kW
- 1.7 kW MAX
- Rotisserie Spit



# 40cm Microwave

- Internal Dimensions (cm) :
- 30 (w) x 32 (h) x 43 (d)
- Capacity: 35 litres
- Turntable Ø27cm
- Electric Grill 1.6kW
- Microwave 1.0kW
- MAX 2.3kW

### 7 Heating Modes

- Microwave 1.0kW
- Microwave 0.8kW
- Microwave 0.5kW
- Defrost 0.27kW
- Combi 1 Microwave + Grill -0.8kW
- Combi 1 Microwave + Grill -0.5kW
- Grill Only 1.6kW



# 60cm Compact oven

- Internal Dimensions (cm) :
- 44 (w) x 35 (h) x 45 (d)
- Capacity : 35.1 litres
- Electric Grill- 1.6kW
- Upper Element 0.9kW
- Lower Element 1.3kW
- Circular Element 2.4kW
- QuickStart MAX 2.9kW



# XG Grill

- Internal Dimensions (cm) : 44 (w) x 15 (h) x 45 (d)
- Capacity : 20.2 litres
- Electric Grill 2.4kW
- MAX 2.5kW

Please note: Supply may vary depending on usage. Please consult a qualified electrician for amperage and specific circuit requirements.



# **Roma Collection**

The Roma collection of range cookers are distinguished by their contemporary, Italian style. With crisp clean lines and modern stainless steel handles and controls, Roma range cookers are perfect for any kitchen design.

Available in a variety of colours including stainless steel, gloss black, matt black, white or cream and in a large range of sizes from the compact 60cm cooker to the mighty 150cm twin oven range cooker, the Roma is the perfect addition to any size kitchen. A number of Roma models are also available with solid doors which give the cooker a traditional feel whilst being packed full of advanced cooking technology. Choose the best design to match your cooking needs with up to 7 different hob configurations including induction, gas, fry top and coup de feu. You can choose to have either an electric or gas oven, with a wide selection of oven sizes and arrangements and for the first time in the UK, can even choose to include a 1000w microwave oven to be built into your range cooker. Made from the finest materials, The Roma collection of cookers are all A-rated for energy efficiency and have a whole host of oven functions and innovative features. **(i)**ILVE

Built-in appliances

Built-in hobs

Hoods

# Roma 150cm

PW150





### Features

- E3 digital oven temperature controls
- Temperature range from 30°C to 300°C
- Multifunction oven with 9 cooking settings
- Programmable timer
- Fascia cooling fan keeps controls cool
- Quick start rapid heat up
- One-handed ignition control
- Flame failure devices
- Individual cast iron pan supports

- Unique high efficiency solid brass burners
- Catalytic "stay-clean" liners to roof, • rear and sides of the oven
- Pull down oven door with removable • glass for easy cleaning
- . Full width storage drawer
- Triple-glazed, cool to touch door
- Height adjustable stainless steel feet
- Child safety lock
- Full width rotisserie in left hand oven
- 2 wire shelves , grill pan and trivet in both ovens

### **Special Features**

- Rotisserie fitting in the left-hand oven
- $2 \ {\rm wire} \ {\rm shelves} \ {\rm and} \ {\rm grill} \ {\rm pans} \ {\rm in} \ {\rm both} \ {\rm ovens}$ •

### Accessories

- Telescopic sliding oven shelves
- Stainless steel back panel
- Plinth kit
- Cast-iron griddles

# Hoods



AGQ150

Fry Top
Fry Top + Coup de Feu
Coup de Feu
Barbecue
Fry Top + Electric Fryer

PW150	E3 CODE	Max Load W	Gas CODE	Max Load W
Fry Тор	PW150FE3	5550	PW150FVG	4950
Fry Top + Coup de Feu	PW150FSE3	5550	PW150FSVG	4950
Coup de Feu	PW150SE3	5550	PW150SVG	4950
Barbecue	PW150BE3	8200	PW150BVG	7600
Fry Top + Electric Fryer	PW150FRE3	7850		

	Width mm	Height mm	Depth mm	Oven Litres
Cooker Dimensions	1500	850 - 910	600	
Left Oven Internal Dimensions	640	350	450	78.6
<b>Right Oven Internal Dimensions</b>	440	350	450	53.4

# Roma 120cm 60/60

# 

PDW120





# Features

- E3 digital temperature controls in both ovens
- Temperature range from 30°C to 300°C
- 2 multifunction ovens with 9 cooking settings
- Programmable timers in both ovens
- Fascia cooling fan keeps controls
- cool
- Quick start rapid heat up
- One-handed ignition control
- Flame failure devices
- Individual cast iron pan supports

- Unique high efficiency solid brass burners
- Catalytic "stay-clean" liners to roof, rear and sides of both ovens
- Pull down oven doors with removable glass for easy cleaning
- Full width storage drawer
- Triple-glazed, cool to touch doors
- Height adjustable stainless steel feet
- Child safety lock
- 2 wire shelves, grill pans and trivets in both ovens

**Right Oven Internal Dimensions** 

# **Special Features**

• 2 wire shelves and grill pans in both ovens

# Accessories

- Telescopic sliding oven shelves
- Stainless steel back panel
- Plinth kit
- Cast-iron griddles

# Hoods



Modern AGQ120

# Hob configurations

0

	7 Burner	PDW120	E3 CODE	Max Load W	Gas CODE	Max Load W
· O		7 Burner	PDW1207E3	5300	PDW1207VG	4390
	Fry Тор	Fry Top	PDW120FE3	5300	PDW120FVG	4390
<b>O</b>		Coup de Feu	PDW120SE3	5300	PDW120SVG	4390
	Coup de Feu	Barbecue	PDW120BE3	7950	PDW120BVG	7040
		Fry Top + Electric Fryer	PDW120FRE3	7600		
	Barbecue		Width mn	n Height mm	Depth mm	Oven Litres
O		Cooker Dimensions	1200	850 - 910	600	
T X	Fry Top +	Left Oven Internal Dimens	sions 440	350	450	53.4

440

350

450

53.4



Fry Top + Electric Fryer

Built-in hobs

Hoods

# 

# Roma 120cm 70/40

PSW120





### Features

- E3 digital temperature controls in both ovens
- Temperature range from 30°C to 300°C
- Programmable timers in both ovens
- Left hand multifunction oven with 9 cooking settings
- Right hand conventional oven with 5 functions including rotisserie
- Fascia cooling fan keeps controls cool
- Quick start rapid heat up
- One-handed ignition control
- Flame failure devices
- Individual cast iron pan supports

7 Burner

Fry Top

- Unique high efficiency solid brass burners
- Catalytic "stay-clean" liners to roof, rear and sides of both ovens
- Pull down oven doors with
  removable glass for easy cleaning
- Full width storage drawer
- Triple-glazed, cool to touch doors
- Height adjustable stainless steel feet
- Child safety lock
- Rotisserie fittings in both ovens
- 2 wire shelves, grill pan and trivet in the left oven
- 1 wire shelf, grill pan and trivet in the right oven

# **Special Features**

· Rotisserie fittings in both ovens

### Accessories

- Telescopic sliding oven shelves
- Stainless steel back panel
- Plinth kit
- Cast-iron griddles

### Hoods



Modern AG120

# Hob configurations

$\bigcirc \bigcirc $
---



•

Barbecue

لحيكا للاتكا للاتكا	
	Fry Top + Electric Fryer

PSW120	E3 CODE	Max Load W	Gas CODE	Max Load W
7 Burner	PSW1207E3	4800	PSW1207VG	4200
Fry Top	PSW120FE3	4800	PSW120FVG	4200
Coup de Feu	PSW120SE3	4800	PSW120SVG	4200
Barbecue	PSW120BE3	7450	PSW120BVG	6850
Fry Top + Electric Fryer	PSW120FRE3	7100		

	Width mm	Height mm	Depth mm	Oven Litres
Cooker Dimensions	1200	850 - 910	600	
Left Oven Internal Dimensions	540	350	450	67.3
<b>Right Oven Internal Dimensions</b>	360	350	450	43.7

# Roma 120cm 90/30

# ILVE

PW120



Colours	Trim
Stainless Steel	Stainless Steel
Gloss Black	
Matt Black	
White	
Cream	
Colour matchi	ing
<b>E3</b> temperatur control	re

# Features

- E3 digital temperature controls in both ovens
- Temperature range from 30°C to 300°C
- Programmable timers in both ovens
- Left hand multifunction oven with 9 cooking settings
- Right hand conventional oven with 5 functions including rotisserie
- Fascia cooling fan keeps controls cool
- Quick start rapid heat up
- One-handed ignition control
- Flame failure devices
- Individual cast iron pan supports

- Unique high efficiency solid brass burners
- · Catalytic "stay-clean" liners to roof, rear and sides of both ovens
- Pull down oven doors with removable glass for easy cleaning
- Full width storage drawer
- Triple-glazed, cool to touch doors
- Height adjustable stainless steel feet
- Child safety lock
- Rotisserie fittings in both ovens
  - 2 wire shelves, grill pan and trivet in the left oven
  - 1 wire shelf, grill pan and trivet in the right oven

# **Special Features**

Rotisserie fittings in both ovens

# Accessories

- Telescopic sliding oven shelves
- Stainless steel back panel
- Plinth kit
- Cast-iron griddles

# Hoods



Modern AGQ120

# **Hob configurations**



Fry Top

7 Burner



0





119100	•
Electric	Fryer

PW120	E3 CODE	Max Load W	Gas CODE	Max Load W
7 Burner	PW1207E3	4600	PW1207VG	4000
Fry Top	PW120FE3	4600	PW120FVG	4000
Coup de Feu	PW120SE3	4600	PW120SVG	4000
Barbecue	PW120BE3	7520	PW120BVG	6650
Fry Top + Electric Fryer	PW120FRE3	6900		

	Width mm	Height mm	Depth mm	Oven Litres
Cooker Dimensions	1200	850 - 910	600	
Left Oven Internal Dimensions	640	350	450	78.6
<b>Right Oven Internal Dimensions</b>	260	350	450	30.8

Built-in hobs

Hoods

# 

# Roma 110cm XG

PTW110 / PTQ110





### Features

- E3 digital temperature controls in both ovens
- Temperature range from 30°C to 300°C
- Left hand multifunction oven with 9 cooking settings
- Right hand conventional oven with 5 functions including rotisserie
- Separate grill compartment with grill
   pan and sliding runners
- Programmable timers in both ovens
- Fascia cooling fan keeps controls cool
- Quick start rapid heat up
- One-handed ignition control
- Flame failure devices
- Individual cast iron pan supports

- Unique high efficiency solid brass burners
- Catalytic "stay-clean" liners to roof, rear and sides of both ovens
- Pull down oven doors with removable glass for easy cleaning
- Storage Drawer
- Triple-glazed, cool to touch doors
- Child safety lock
- Rotisserie in right hand oven
- 2 wire shelves, grill pan and trivet in the left oven
- 1 wire shelf, grill pan and trivet in the right oven
- Solid stainless steel Fry Top with alternative pan supports supplied
- Plinth kit included

### **Special Features**

- Available with Solid Doors (SD)
- Separate Grill
- Plinth Kit Included

### Accessories

- Telescopic sliding oven shelves
- Stainless steel back panel
- Cast-iron griddles

### Hoods



Modern AGQ110

### Hob configurations



6 Burner Fry Top

PTW110 / PTQ110	E3 CODE	Max Load W
6 Burner Fry Top	PTW110FE3	7050
SD 6 Burner Fry Top	PTQ110FE3	7050

	Width mm	Height mm	Depth mm	Oven Litres
Cooker Dimensions	1100	910	600	
Left Oven Internal Dimensions	440	350	450	53.4
Right Oven Internal Dimensions	360	350	450	43.7
Extra Grill Internal Dimensions	440	150	450	20.2

# Roma 100cm XG

# 

PTW100 / PTQ100





# Features

- E3 digital temperature controls in both ovens
- Temperature range from 30°C to 300°C
- Left hand multifunction oven with 9 cooking settings
- Right hand conventional oven with 5 functions including rotisserie
- Separate grill compartment with grill pan and sliding runners
- Programmable timers in both ovens
- Fascia cooling fan keeps controls cool
- Quick start rapid heat up
- One-handed ignition control
- Flame failure devices
- Individual cast iron pan supports

- Unique high efficiency solid brass
   burners
- Catalytic "stay-clean" liners to roof, rear and sides of both ovens
- Pull down oven doors with removable glass for easy cleaning
- Storage drawer

۰

- Triple-glazed, cool to touch doors
- Child safety lock
- Rotisserie in right hand oven
- 2 wire shelves, grill pan and trivet in the left oven
- 1 wire shelf, grill pan and trivet in the right oven
- Plinth kit included

# **Special Features**

- Available with Solid Doors (SD)
- Separate Grill
- Plinth Kit Included

# Accessories

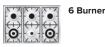
- Telescopic sliding oven shelves
- Stainless steel back panel
- Cast-iron griddles

Modern AGQ100

# Hoods







Fry top

-	_	_	
	6	Zone	Induction

PTW100	E3 CODE	Max Load W
6 Burner	PTW1006E3	7050
Fry Тор	PTW100FE3	7050
6 Zone Induction	PTWI100E3	18510
SD 6 Burner	PTQ1006E3	7050
SD Fry Top	PTQ100FE3	7050
SD 6 Zone Induction	PTQI100E3	18510

	Width mm	Height mm	Depth mm	Oven Litres
Cooker Dimensions	1000	910	600	
Left Oven Internal Dimensions	440	350	450	53.4
<b>Right Oven Internal Dimensions</b>	360	350	450	43.7
Extra Grill Internal Dimensions	440	150	450	20.2

Built-in hobs

Hoods

# **i** ILVE



# Roma 100cm Twin

PDW100



### **Features**

- E3 digital temperature controls in both ovens
- Temperature range from 30°C to 300°C
- Left hand multifunction oven with 9 cooking settings
- Right hand conventional oven with 5 functions including rotisserie
- Programmable timers in both ovens
- Fascia cooling fan keeps controls cool
- Quick start rapid heat up
- One-handed ignition control
- Flame failure devices
- Individual cast iron pan supports

- Unique high efficiency solid brass burners
- Catalytic "stay-clean" liners to roof, rear and sides of both ovens
- Pull down oven doors with removable glass for easy cleaning
- Full width storage drawer
- Triple-glazed, cool to touch doors
- Height adjustable stainless steel feet
- Child safety lock
- Rotisserie in right hand oven
- 2 wire shelves, grill pan and trivet in the left oven
- 1 wire shelf, grill pan and trivet in the right oven

# **Special Features**

Available with a Microwave grill as the right hand oven (MW)

### Accessories

- Telescopic sliding oven shelves
- Stainless steel back panel
- Plinth kit
- Cast-iron griddles

### Hoods



Modern AGQ100

Classic AGK100

6 Burner	PDW100	E3 CODE	Max Load W	Gas CODE	Max Load W	Microwave CODE	Max Load W
Fry Top	6 Burner	PDW1006E3	4550	PDW1006VG	3640	PDW1006MW	/ 5850
	Fry Top	PDW100FE3	4550	PDW100FVG	3640	PDW100FMW	5850
0	6 Zone Induction	PDWI100E3	15650			PDWI100MW	16950
B C A 6 Zone Induction	Coup de Feu	PDW100SE3	4550	PDW100SVG	3640		
B A C	Barbecue	PDW100BE3	7200	PDW100BVG	6290		
Coup de Feu	2 Zone Induction	PDW100IE3	8250				
	Electric Fryer	PDW100RE3	6850				
Barbecue			Width mr	n Height	mm	Depth mm	Oven Litres
	Cooker Dimension	5	1000	850 - 9	10	600	
2 Zone Induction	Left Oven Internal	Dimensions	440	350		450	53.4
	Right Oven Interna	l Dimensions	360	350		450	43.7
Electric Fryer							

# Roma 90cm Twin

# 

PDW90



Colou	irs	Trim
Stainles	s Steel	Stainless Steel
Gloss Bl	ack	
Matt Bla	lick	
White		
Cream		
	Colour matching	
<b>E3</b>	E3 temperature control	

# Features

- E3 digital temperature controls in both ovens
- Temperature range from 30°C to 300°C
- Left hand multifunction oven with 9 cooking settings
- Right hand conventional oven with 5 functions including rotisserie
- Programmable timers in both ovens
- Fascia cooling fan keeps controls cool
- Quick start rapid heat up
- One-handed ignition control
- Flame failure devices
- Individual cast iron pan supports

- Unique high efficiency solid brass burners
- Catalytic "stay-clean" liners to roof, rear and sides of both ovens
- Pull down oven doors with
  removable glass for easy cleaning
- Full width storage drawer
- Triple-glazed, cool to touch doors
- Height adjustable stainless steel feet
- Child safety lock
- Rotisserie in right hand oven
  - 2 wire shelves, grill pan and trivet in the left oven
- 1 wire shelf, grill pan and trivet in the right oven

# Accessories

- Telescopic sliding oven shelves
- Stainless steel back panel
- Plinth kit
- Cast-iron griddles

# Hoods



н — н

Classic

**Modern** AGQ90

agk90

# Hob configurations

(1) $(1)$ $(1)$ $(1)$	6 Burner	PDW90	E3 CODE	Max Load W	Gas CODE	Max Load W
0		6 Burner	PDW906E3	4350	PDW906VG	3440
	5 Burner	5 Burner	PDW90E3	4350	PDW90VG	3440
<b>O</b>		Fry Тор	PDW90FE3	4350	PDW90FVG	3440
	Fry Тор	5 Zone Induction	PDWI90E3	14150		
		Barbecue	PDW90BE3	7000	PDW90BVG	6090
	5 Zone Induction	2 Zone Induction	PDW90IE3	8050		
	5 Zone induction	Electric Fryer	PDW90RE3	6650		
	Barbecue		Width m	m Height mm	Depth mm	Oven Litres
		Cooker Dimensions	900	850 - 910	600	
0						
	2 Zone Induction	Left Oven Internal Dimensio	ons 440	350	450	53.4

0

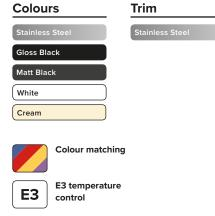
Built-in hobs

Hoods

# **(i)**ILVE



# Roma 90cm Single **PW90**



### Features

- E3 digital oven temperature controls
- Temperature range from 30°C to 300°C
- Multifunction oven with 9 cooking settings
- Programmable timer
- Fascia cooling fan keeps controls cool
- Quick start rapid heat up
- One-handed ignition control
- Flame failure devices
- Individual cast iron pan supports

- Unique high efficiency solid brass burners
- Catalytic "stay-clean" liners to roof, • rear and sides of the oven
- Pull down oven door with removable . glass for easy cleaning
- Full width storage drawer
- Triple-glazed, cool to touch door
- Height adjustable stainless steel feet
- Child safety lock
- Full width rotisserie
- · 2 wire shelves, grill pan and trivet

# **Special Features**

· Full width rotisserie fitting

### Accessories

- Telescopic sliding oven shelves •
- Stainless steel back panel
- Plinth kit

Modern

AGQ90

Cast-iron griddles

# Hoods





Max Load W

2300 2300

2300

4950

Depth mm 600 450

**Oven Litres** 

78.6

# **Hob configurations**

2157	C Dumon		I					
•	6 Burner	PW90	E3 COE	ODE Max I		oad W	Gas CODE	
e.		6 Burner	PW906	E3	2900		PWS	906VG
-	5 Burner	5 Burner	PW90E	3	2900		PWS	90VG
+		Fry Тор	PW90F	E3	2900		PWS	0FVG
27	Fry Тор	5 Zone Induction	PWI90E	3	1270	С		
$( \cdot )$		Barbecue	PW90B	E3	5550		PWS	0BVG
Kix	E The state of the	2 Zone Induction	PW90IE	3	6600			
	5 Zone Induction	Electric Fryer	PW90R	E3	5200			
	Barbecue							
	Barbecue			Width mm		Height mm		Depth r
		Cooker Dimensions		900		850 - 910		600
•-	2 Zone Induction	Main Oven Internal Dimens	sions	650		350		450



Electric Fryer

# Roma 80cm Single

# 

PW80



Colours	s	Trim
Stainless S	Steel	Stainless Steel
Gloss Blac	ck	
Matt Black	<	
White		
Cream		
	Colour matching	
	E3 temperature control	

# Features

- E3 digital oven temperature controls
- Temperature range from 30°C to 300°C
- Multifunction oven with 9 cooking settings
- Programmable timer
- Fascia cooling fan keeps controls cool
- Quick start rapid heat up
- One-handed ignition control
- Flame failure devices
- Individual cast iron pan supports

- Unique high efficiency solid brass burners
- Catalytic "stay-clean" liners to roof, rear and sides of the oven
- Pull down oven door with removable glass for easy cleaning
- Full width storage drawer
- Triple-glazed, cool to touch door
- · Height adjustable stainless steel feet
- Child safety lock
- Full width rotisserie
- 2 wire shelves , grill pan and trivet

# **Special Features**

• Full width rotisserie fitting

# Accessories

- Telescopic sliding oven shelves
- Stainless steel back panel
- Plinth kit
- Cast-iron griddles

# Hoods



**Modern** AGQ80



PW80	E3 CODE	Max Load W	Gas CODE	Max Load W
5 Burner	PW80E3	2900	PW80VG	2300
	Width mm	Height mm	Depth mm	Oven Litres
Cooker Dimensions	Width mm 800	<b>Height mm</b> 850 - 910	Depth mm	Oven Litres

Built-in hobs

Hoods

Colours

**E3** 

Stainless Steel Gloss Black Cream

**Colour matching** 

E3 temperature

control

PDW70

Roma 70cm Twin

Trim

Stainless Stee

# 



# Features

- E3 digital oven temperature control
- Temperature range from 30°C to 300°C
- Multifunction main oven with 9 cooking settings
- Separate grill compartment with grill
   pan and telescopic runners
- Programmable timer
- Fascia cooling fan keeps controls cool
- Quick start rapid heat up
- One-handed ignition control

- Flame failure devices
- Individual cast iron pan supports
- Unique high efficiency solid brass burners
- Catalytic "stay-clean" liners to roof, rear and sides of the oven
- Pull down oven doors with removable glass for easy cleaning
- Triple-glazed, cool to touch doors
- Child safety lock
- 2 wire shelves, grill pan and trivet in the main oven

- Special Features
- Separate grill with window
- Plinth Kit Included

### Accessories

- Telescopic sliding oven shelves
- Stainless steel back panel
- Cast-iron griddles

# Hoods



Modern AGQ70



PDW70	E3 CODE	Max Load W
4 Burner	PDW70E3	5150

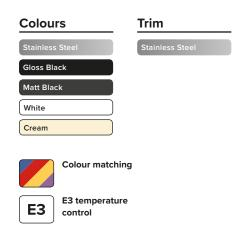
	Width mm	Height mm	Depth mm	Oven Litres
Cooker Dimensions	700	910	600	
Main Oven Internal Dimensions	440	350	450	53.4
Extra Grill Internal Dimensions	440	150	450	20.2

# Roma 70cm Single

# 

PW70





# Features

- E3 digital oven temperature controls
- Temperature range from 30°C to 300°C
- Multifunction oven with 9 cooking settings
- Programmable timer
- Fascia cooling fan keeps controls cool
- Quick start rapid heat up
- One-handed ignition control
- Flame failure devices
- Individual cast iron pan supports

- Unique high efficiency solid brass burners
- Catalytic "stay-clean" liners to roof, rear and sides of the oven
- Pull down oven door with removable glass for easy cleaning
- Full width storage drawer
- Triple-glazed, cool to touch door
- · Height adjustable stainless steel feet
- Child safety lock
- 2 wire shelves, grill pan and trivet

# Accessories

- Telescopic sliding oven shelves
- Stainless steel back panel
- Plinth kit
- Cast-iron griddles

# Hoods



**Modern** AGQ70



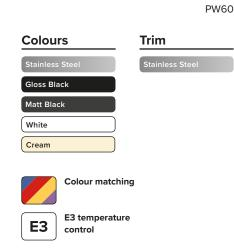
PW70	E3 CODE	M	ax Load W	Gas CODE	Max Load W	
4 Burner	PW70E3	26	650	PN60VG	1740	
	w	/idth mm	Height mm	Depth mm	Oven Litres	
Cooker Dimensions		/idth mm	Height mm	Depth mm	Oven Lit	

Built-in hobs

Hoods

# 

# 



Roma 60cm Single

### Features

- E3 digital oven temperature controls
- Temperature range from 30°C to 300°C
- Multifunction oven with 9 cooking settings
- Programmable timer
- Fascia cooling fan keeps controls cool
- Quick start rapid heat up
- One-handed ignition control
- Flame failure devices
- Individual cast iron pan supports

- Unique high efficiency solid brass
   burners
- Catalytic "stay-clean" liners to roof, rear and sides of the oven
- Pull down oven door with removable
- glass for easy cleaningFull width storage drawer
- Triple-glazed, cool to touch door
- Height adjustable stainless steel feet
- Child safety lock
- · 2 wire shelves, grill pan and trivet

Main Oven Internal Dimensions

# Accessories

- Telescopic sliding oven shelves
- Stainless steel back panel
- Plinth kit
- Cast-iron griddles

# Hoods



Modern AGQ60

# Hob configurations

4 Burner	PW60	E3 CODE	Max Load W	Gas CODE	Max Load W
	4 Burner	PW60E3	2650	PW60VG	1740
4 Induction Zones	4 Induction Zones	PWI60E3	10050		
		Width mm	Height mm	Depth mm	Oven Litres

440

350

450

53.4

31



# **Milano Collection**

The ILVE Milano series of range cookers takes it's design inspiration from Italy's rich cultural history and style.

Milano range cookers are available in stainless steel, gloss black, matt black, white and cream as well as blue, burgundy and green. Milano cookers have traditionally styled, embellished handles and control knobs as well as a curved window design.

All Milano range cookers have either chrome or brass trim with an antique bronze trim available as an additional extra. Milano range cookers have a choice of up to 7 different hob configurations, dependent on width, and are available in sizes ranging from the petite 60cm to the extra-large 150cm range cooker. You can choose to have either an electric or gas oven in a selection of oven arrangements and for the first time in the UK, can even choose to include a 1000w microwave oven to be built into your range cooker. The Milano collection is the perfect addition to a traditional style kitchen looking for a modern, energy- efficient range cooker bursting with innovative features. **(i)**ILVE

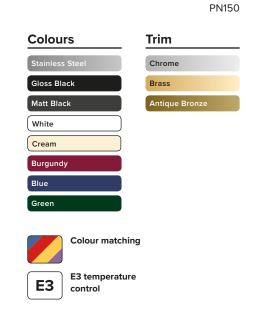
Built-in appliances

Built-in hobs

Hoods

# Milano 150cm





### **Features**

- E3 digital temperature controls in both ovens
- Temperature range from 30°C to 300°C
- Programmable timers in both ovens
- Fascia cooling Fan
- Quick start rapid heat up
- One-handed ignition control
- Flame failure devices
- Individual cast iron pan supports
- Unique high efficiency solid brass burners

- Catalytic "stay-clean" Liners to roof, rear and sides of both ovens
- Pull down oven doos with removable glass for easy cleaning
- Full width storage drawer
- Triple-glazed, cool to touch doors
- Height adjustable stainless steel feet
- Child safety lock
- Full width rotisserie in left hand oven
- 2 wire shelves, grill pan and trivet in both ovens

### **Special Features**

- Rotisserie fitting in the left-hand oven
- 2 wire shelves and grill pans in both ovens

### Accessories

- Telescopic sliding oven shelves
- Stainless steel back panel
- Plinth Kit
- Cast-Iron Griddles

### Hoods



Gas CODE

PN150FVG

PN150FSVG

PN150SVG PN150BVG

Depth mm

600 450

450

**Traditional** AG150 Available in matching colours

Max Load W

4950

4950 4950

7600

**Oven Litres** 

78.6

53.4

	Fry Тор	PN150	E3 CODE		Max L	.oad W
0		Fry Тор	PN150FE	3	5550	
Fry Top + Coup de Feu		Fry Top + Coup de Feu	PN150FSE3		5550	
	Coup de Feu	Coup de Feu	PN150SE	3	5550	
		Barbecue	PN150BE3		8200	
	Coup de Feu	Fry Top + Electric Fryer	PN150FR	E3	7850	
<b>O</b> • • • • • • • • • • • • • • • • • • •						
	Barbecue		v	Vidth mm		Height mm
$\begin{array}{c} \begin{array}{c} \begin{array}{c} \\ \end{array} \\ \end{array} \\ \end{array} \\ \end{array} \\ \begin{array}{c} \end{array} \\ \end{array} \\ \end{array} \\ \begin{array}{c} \end{array} \\ \end{array} \\ \end{array} \\ \end{array} \\ \begin{array}{c} \end{array} \\ \end{array} $		Cooker Dimensions	1	500		850 - 910
		Left Oven Internal Dimensi	i <b>ons</b> 6	40		350
	Fry Top + Electric Fryer	Right Oven Internal Dimen	sions 4	40		350

# Milano 120cm 60/60

# 

PDN120



# Features

- E3 digital temperature controls in both ovens
- Temperature range from 30°C to 300°C
- 2 multifunction ovens with 9 cooking settings
- Programmable timers in both ovens
- Fascia cooling fan keeps controls
- cool
- Quick start rapid heat up
- One-handed ignition control
- Flame failure devices
- Individual cast iron pan supports

- Unique high efficiency solid brass burners
- Catalytic "stay-clean" liners to roof, rear and sides of both ovens
- Pull down oven doors with removable glass for easy cleaning
- Full width storage drawer
- Triple-glazed, cool to touch doors
- Height adjustable stainless steel feet
- Child safety lock
- 2 wire shelves, grill pans and trivets in both ovens



# **Special Features**

• 2 wire shelves and grill pans in both ovens

# Accessories

- Telescopic sliding oven shelves
- Stainless steel back panel
- Plinth kit
- Cast-iron griddles

# Hoods



**Traditional** AG120 Available in matching colours

# Hob configurations



Fry Top

0

7 Burner

Coup de Feu





PDN120	E3 CODE	Max Load W	Gas CODE	Max Load W
7 Burner	PDN1207E3	5300	PDN1207VG	4390
Fry Тор	PDN120FE3	5300	PDN120FVG	4390
Coup de Feu	PDN120SE3	5300	PDN120SVG	4390
Barbecue	PDN120BE3	7950	PDN120BVG	7040
Fry Top + Electric Fryer	PDN120FRE3	7600		

	Width mm	Height mm	Depth mm	Oven Litres
Cooker Dimensions	1200	850 - 910	600	
Left Oven Internal Dimensions	440	350	450	53.4
<b>Right Oven Internal Dimensions</b>	440	350	450	53.4

Built-in hobs

Hoods

# 


# 

# Features

- E3 digital temperature controls in both ovens
- Temperature range from 30°C to 300°C
- Programmable timers in both ovensLeft hand multifunction oven with 9
- Right hand conventional oven with 5
- Right hand conventional oven with functions including rotisserie
- Fascia cooling fan keeps controls cool
- Quick start rapid heat up
- One-handed ignition control
- Flame failure devices
- Individual cast iron pan supports

- Unique high efficiency solid brass burners
- Catalytic "stay-clean" liners to roof, rear and sides of both ovens
- Pull down oven doors with removable glass for easy cleaning
- Full width storage drawer
- Triple-glazed, cool to touch doors
- Height adjustable stainless steel feet
- Child safety lock
- Rotisserie fittings in both ovens
- 2 wire shelves, grill pan and trivet in the left oven
- 1 wire shelf, grill pan and trivet in the right oven

Milano	<b>120</b> cm	70/40
		PSN120



# **Special Features**

· Both ovens have a rotisserie fitting

### Accessories

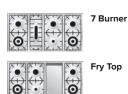
- Telescopic sliding oven shelves
- Stainless steel back panel
- Plinth kit
- Cast-iron griddles

### Hoods



**Traditional** AG120 Available in matching colours

# Hob configurations



PSN120	E3 CODE	Max Load W	Gas CODE	Max Load W
7 Burner	PSN1207E3	4800	PSN1207VG	4200
Fry Top	PSN120FE3	4800	PSN120FVG	4200
Coup de Feu	PSN120SE3	4800	PSN120SVG	4200
Barbecue	PSN120BE3	7450	PSN120BVG	6850
Fry Top + Electric Fryer	PSN120FRE3	7100		

	Width mm	Height mm	Depth mm	Oven Litres
Cooker Dimensions	1200	850 - 910	600	
Left Oven Internal Dimensions	540	350	450	67.3
<b>Right Oven Internal Dimensions</b>	360	350	450	43.7

Fry Top + Electric Fryer

Coup de Feu

Barbecue

# Milano 120cm 90/30

# 

PN120



# Features

- E3 digital temperature controls in both ovens
- Temperature range from 30°C to 300°C
- Programmable timers in both ovensLeft hand multifunction oven with 9
- cooking settings
- Right hand conventional oven with 5 functions including rotisserie
- Fascia cooling fan keeps controls cool
- Quick start rapid heat up
- One-handed ignition control
- Flame failure devices
- Individual cast iron pan supports

- Unique high efficiency solid brass burners
- Catalytic "stay-clean" liners to roof, rear and sides of both ovens
- Pull down oven doors with removable glass for easy cleaning
- Full width storage drawer
- Triple-glazed, cool to touch doors
- Height adjustable stainless steel feet
- Child safety lock
- Rotisserie fittings in both ovens
- 2 wire shelves, grill pan and trivet in the left oven
- 1 wire shelf, grill pan and trivet in the right oven



# **Special Features**

Both ovens have a rotisserie fitting

# Accessories

- Telescopic sliding oven shelves
- Stainless steel back panel
- Plinth kit
- Cast-iron griddles

# Hoods



**Traditional** AG120 Available in matching colours

# Hob configurations



Fry Top

7 Burner

Coup de Feu





Fry lop	+
Electric	Fryer

PN120	E3 CODE	Max Load W	Gas CODE	Max Load W
7 Burner	PN1207E3	4600	PN1207VG	4000
Fry Тор	PN120FE3	4600	PN120FVG	4000
Coup de Feu	PN120SE3	4600	PN120SVG	4000
Barbecue	PN120BE3	7520	PN120BVG	6650
Fry Top + Electric Fryer	PN120FRE3	6900		

	Width mm	Height mm	Depth mm	Oven Litres
Cooker Dimensions	1200	850 - 910	600	
Left Oven Internal Dimensions	640	350	450	78.6
<b>Right Oven Internal Dimensions</b>	260	350	450	30.8

Built-in hobs

Hoods

Milano 110cm XG

# **i** ILVE

# PTN110



Colours	Trim
Stainless Steel	Chrome
Matt Black	Brass
Cream	Antique Bronze
Colour matching E3 temperature control	

### Features

- E3 digital temperature controls in both ovens
- Temperature range from 30°C to 300°C
- Left hand multifunction oven with 9 cooking settings
- Right hand conventional oven with 5 functions including rotisserie
- Separate grill compartment with grill
   pan and sliding runners
- Programmable timers in both ovens
- Fascia cooling fan keeps controls cool
- Quick start rapid heat up
- One-handed ignition control
- Flame failure devices
- Individual cast iron pan supports

6 Burner Fry Top

- Unique high efficiency solid brass burners
- Catalytic "stay-clean" liners to roof, rear and sides of both ovens
- Pull down oven doors with removable glass for easy cleaning
- Storage Drawer
- Triple-glazed, cool to touch doors
- Child safety lock
- Rotisserie in right hand oven
- 2 wire shelves, grill pan and trivet in the left oven
- 1 wire shelf, grill pan and trivet in the right oven
- Solid stainless steel Fry Top with alternative pan supports supplied

**Right Oven Internal Dimensions** 

**Extra Grill Internal Dimensions** 

Plinth kit included

- Special Features
- Separate Grill
- Plinth Kit Included

### Accessories

- Telescopic sliding oven shelves
- Stainless steel back panel
- Cast-iron griddles

# Hoods



**Traditional** AG110 Available in Stainless Steel

43.7

20.2

### **Hob configurations**



PTN110	E3 CO		ax Load W		
6 Burner Fry Top	PTN11	0FE3 70	)50		
		Width mm	Height mm	Depth mm	Oven Litres
Cooker Dimensions		Width mm	Height mm 910	Depth mm	Oven Litres

350

150

450

450

360

440

# Milano 100cm XG

# 

Trim

Chrome

Brass

Antique Bronze

PTN100



# Features

- E3 digital temperature controls in both ovens
- Temperature range from 30°C to 300°C
- Left hand multifunction oven with 9 cooking settings
- Right hand conventional oven with 5 functions including rotisserie
- Separate grill compartment with grill pan and sliding runners
- Programmable timers in both ovens
- Fascia cooling fan keeps controls cool
- Quick start rapid heat up
- One-handed ignition control
- Flame failure devices
- Individual cast iron pan supports

- Unique high efficiency solid brass
   burners
- Catalytic "stay-clean" liners to roof, rear and sides of both ovens
- Pull down oven doors with removable glass for easy cleaning
- Storage drawer

•

- Triple-glazed, cool to touch doors
- Child safety lock
- Rotisserie in right hand oven
  - 2 wire shelves, grill pan and trivet in the left oven
- 1 wire shelf, grill pan and trivet in the right oven
- Plinth kit included

# **Special Features**

- Separate grill
- Plinth Kit Included

# Accessories

Telescopic sliding oven shelves

**E3** 

Colours

Stainless Steel

Gloss Black

Matt Black

Colour matching

E3 temperature

control

White Cream Burgundy Blue Green


- Stainless steel back panel
- Cast-iron griddles

# Hoods



**Traditional** AG100 Available in matching colours

# Hob configurations



Fry top



6	Zone	Induction

PTN100	E3 CODE	Max Load W
6 Burner	PTN1006E3	7050
Fry Top	PTN100FE3	7050
6 Zone Induction	PTNI100E3	18510

	Width mm	Height mm	Depth mm	Oven Litres
Cooker Dimensions	1000	910	600	
Left Oven Internal Dimensions	440	350	450	53.4
<b>Right Oven Internal Dimensions</b>	360	350	450	43.7
Extra Grill Internal Dimensions	440	150	450	20.2

Built-in hobs

Hoods

# 



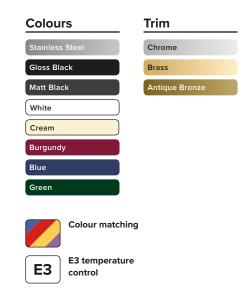
### Features

- E3 digital temperature controls in both ovens
- Temperature range from 30°C to 300°C
- Left hand multifunction oven with 9 cooking settings
- Right hand conventional oven with 5 functions including rotisserie
- Programmable timers in both ovens
- Fascia cooling fan keeps controls cool
- Quick start rapid heat up
- One-handed ignition control
- Flame failure devices
- Individual cast iron pan supports

- Unique high efficiency solid brass burners
- Catalytic "stay-clean" liners to roof, rear and sides of both ovens
- Pull down oven doors with removable glass for easy cleaning
- Full width storage drawer
- Triple-glazed, cool to touch doors
- Height adjustable stainless steel feet
- Child safety lock
- Rotisserie in right hand oven
- 2 wire shelves, grill pan and trivet in the left oven
- 1 wire shelf, grill pan and trivet in the right oven

# Milano 100cm Twin

PDN100



### **Special Features**

• Available with a Microwave grill as the right hand oven

### Accessories

- Telescopic sliding oven shelves
- Stainless steel back panel
- Plinth kit
- Cast-iron griddles

### Hoods



**Traditional** AG100 Available in matching colours

6 Burner	PDN100	E3 CODE	Max Load W	Gas CODE	Max Load W	Microwave CODE	Max Load W
Fry Top	6 Burner	PDN1006E3	4550	PDN1006VG	3640	PDN1006MW	5850
	Fry Top	PDN100FE3	4550	PDN100FVG	3640	PDN100FMW	5850
<b>O</b>	6 Zone Induction	PDNI100E3	15650			PDNI100MW	16950
B C A 6 Zone Induction	Coup de Feu	PDN100SE3	4550	PDN100SVG	3640		
B A C	Barbecue	PDN100BE3	7200	PDN100BVG	6290		
Coup de Feu	2 Zone Induction	PDN100IE3	8250				
	Electric Fryer	PDN100RE3	6850				
Barbecue			Width m	n Height	mm	Depth mm	Oven Litres
	Cooker Dimension	s	1000	850 - 9	10	600	
2 Zone Induction	Left Oven Internal	Dimensions	440	350		450	53.4
<b>O</b>	<b>Right Oven Interna</b>	al Dimensions	360	350		450	43.7
Electric Fryer							

# Milano 90cm Twin

# 


PDN90



### Features

- E3 digital temperature controls in both ovens
- Temperature range from 30°C to 300°C
- Left hand multifunction oven with 9 cooking settings
- Right hand conventional oven with 5 functions including rotisserie
- Programmable timers in both ovens
- Fascia cooling fan keeps controls cool
- Quick start rapid heat up
- One-handed ignition control
- Flame failure devices
- Individual cast iron pan supports

- Unique high efficiency solid brass burners
- Catalytic "stay-clean" liners to roof, rear and sides of both ovens
- Pull down oven doors with
  removable glass for easy cleaning
- Full width storage drawer
- Triple-glazed, cool to touch doors
- Height adjustable stainless steel feet
- Child safety lock
- Rotisserie in right hand oven
- 2 wire shelves, grill pan and trivet in the left oven
- 1 wire shelf, grill pan and trivet in the right oven



# Accessories

- Telescopic sliding oven shelves
- Stainless steel back panel
- Plinth kit
- Cast-iron griddles

# Hoods



### **Traditional** AG90 Available in matching colours

	6 Burner	PDN90	E3 CODE	Max Load W	Gas CODE	Max Load W
<b>O</b> • •		6 Burner	PDN906E3	4350	PDN906VG	3440
	5 Burner	5 Burner	PDN90E3	4350	PDN90VG	3440
<b>o</b>		Fry Top	PDN90FE3	4350	PDN90FVG	3440
	Fry Top	5 Zone Induction	PDNI90E3	14150		
$\Theta$ $\Theta$		Barbecue	PDN90BE3	7000	PDN90BVG	6090
الانعالطالدتم	5 Zone Induction	2 Zone Induction	PDN90IE3	8050		
	5 Zone induction	Electric Fryer	PDN90RE3	6650		
	Barbecue		Width	mm Heigh	t mm Depth mm	Oven Litres
O ·		Cooker Dimensions	900	850 - 9	910 600	
	2 Zone Induction	Left Oven Internal Dimensio	<b>ns</b> 440	350	450	53.4
$\Theta$		<b>Right Oven Internal Dimensi</b>	ons 260	350	450	30.8
	Electric Fryer					

Built-in hobs

Hoods

# 




### Features

- E3 digital oven temperature controls
- Temperature range from 30°C to 300°C
- Multifunction oven with 9 cooking settings
- Programmable timer
- Fascia cooling fan keeps controls cool
- Quick start rapid heat up
- One-handed ignition control
- Flame failure devices
- Individual cast iron pan supports

- Unique high efficiency solid brass
   burners
- Catalytic "stay-clean" liners to roof, rear and sides of the oven
- Pull down oven door with removable glass for easy cleaning
- Full width storage drawer
- Triple-glazed, cool to touch door
- Height adjustable stainless steel feet
- Child safety lock
- Full width rotisserie
- 2 wire shelves , grill pan and trivet

# Milano 90cm Single

PN90



### **Special Features**

Full width rotisserie fitting

### Accessories

- Telescopic sliding oven shelves
- Stainless steel back panel
- Plinth kit
- Cast-iron griddles

### Hoods



**Traditional** AG90 Available in matching colours

# Hob configurations

6 Burner	PN90	E3 CODE	Max Load W	Gas CODE	Max Load W
<b>O</b>	6 Burner	PN906E3	2900	PN906VG	2300
5 Burner	5 Burner	PN90E3	2900	PN90VG	2300
<b>OI</b> ··	Fry Top	PN90FE3	2900	PN90FVG	2300
Fry Top	5 Zone Induction	PNI90E3	12700		
	Barbecue	PN90BE3	5550	PN90BVG	4950
5 Zone Induction	2 Zone Induction	PN90IE3	6600		
	Electric Fryer	PN90RE3	5200		
Barbecue		Width n	nm Height mm	Depth mm	Oven Litres
<b>2</b>	Cooker Dimensions	900	850 - 910	600	
2 Zone Induction	Main Oven Internal Dimensi	i <b>ons</b> 650	350	450	78.6
Electric Fryer					



Electric Fryer

41

# Milano 80cm Single

# 

PN80



# Features

- E3 digital oven temperature controls
- Temperature range from 30°C to 300°C
- Multifunction oven with 9 cooking settings
- Programmable timer
- Fascia cooling fan keeps controls cool
- Quick start rapid heat up
- One-handed ignition control
- Flame failure devices
- Individual cast iron pan supports

- Unique high efficiency solid brass burners
- Catalytic "stay-clean" liners to roof, rear and sides of the oven
- Pull down oven door with removable glass for easy cleaning
- Full width storage drawer
- Triple-glazed, cool to touch door
- Height adjustable stainless steel feet
- Child safety lock
- Full width rotisserie
- 2 wire shelves, grill pan and trivet



# **Special Features**

• Full width rotisserie fitting

# Accessories

- Telescopic sliding oven shelves
- Stainless steel back panel
- Plinth kit
- Cast-iron griddles

# Hoods



**Traditional** AG80 Stainless Steel

# Hob configurations



PN80	E3 CODE	Max Load W	Gas CODE	Max Load W
5 Burner	PN80E3	2900	PN80VG	2300
	Width n	ım Height mn	n Depth mm	Oven Litres

Main Oven Internal Dimensions 650 350 450 78.6

Built-in hobs

Hoods

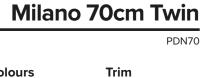
# 

# 

### Features

- E3 digital oven temperature control
- Temperature range from 30°C to 300°C
- Multifunction main oven with 9 cooking settings
- Separate grill compartment with grill pan and sliding runners
- Programmable timer
- Fascia cooling fan keeps controls cool
- Quick start rapid heat up
- One-handed ignition control
- Flame failure devices

- Individual cast iron pan supports
- Unique high efficiency solid brass burners
- Catalytic "stay-clean" liners to roof, rear and sides of the oven
- Pull down oven doors with removable glass for easy cleaning
- Triple-glazed, cool to touch doors
- Child safety lock
- 2 wire shelves, grill pan and trivet in the main oven





### **Special Features**

- Separate grill with window
- Plinth Kit Included

### Accessories

- Telescopic sliding oven shelves
- Stainless steel back panel
- Cast-iron griddles

# Hoods



**Traditional** AG70 Available in matching colours



PDN70	E3 CC	DE I	Max Load W	Gas CODE	Max Load W
4 Burner	PDN7	0E3 5	5150		
		Width mm	Height mm	Depth mm	Oven Litres
Cooker Dimensions		700	910	600	
Main Oven Internal Dim	ensions	440	350	450	53.4

# Milano 70cm Single

# 

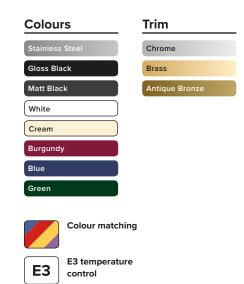
PN70



# Features

- E3 digital oven temperature controls
- Temperature range from 30°C to 300°C
- Multifunction oven with 9 cooking settings
- Programmable timer
- Fascia cooling fan keeps controls cool
- Quick start rapid heat up
- One-handed ignition control
- Flame failure devices
- Individual cast iron pan supports

- Unique high efficiency solid brass burners
- Catalytic "stay-clean" liners to roof, rear and sides of the oven
- Pull down oven door with removable glass for easy cleaning
- Full width storage drawer
- Triple-glazed, cool to touch door
- Height adjustable stainless steel feet
- Child safety lock
- 2 wire shelves, grill pan and trivet



# Accessories

- Telescopic sliding oven shelves
- Stainless steel back panel
- Plinth kit
- Cast-iron griddles

# Hoods



**Traditional** AG70 Available in matching colours



PN70	E3 CODE	Max Load	W Gas COD	E Max Load W
4 Burner	PN70E3	2650	PN70VG	1740
	Width	n mm Heig	ght mm Dept	n mm Oven Litres
Cooker Dimensions	Width 700		<b>ght mm Dept</b> - 910 600	n mm Oven Litres

Built-in hobs

Hoods

PN60

# 



### Features

- E3 digital oven temperature controls
- Temperature range from 30°C to 300°C
- Multifunction oven with 9 cooking settings
- Programmable timer
- Fascia cooling fan keeps controls cool
- Quick start rapid heat up
- One-handed ignition control
- Flame failure devices
- Individual cast iron pan supports

- Unique high efficiency solid brass
   burners
- Catalytic "stay-clean" liners to roof, rear and sides of the oven
- Pull down oven door with removable
- glass for easy cleaning

  Full width storage drawer
- Triple-glazed, cool to touch door
- Height adjustable stainless steel feet
- Child safety lock
- · 2 wire shelves, grill pan and trivet

Main Oven Internal Dimensions

# Milano 60cm Single

Colours Trim Stainless Steel Chrome Gloss Black Brass Matt Black Antique Bronz White Cream Burgundy Blue Green Colour matching E3 temperature **E3** control

### Accessories

- Telescopic sliding oven shelves
- Stainless steel back panel
- Plinth kit
- Cast-iron griddles

### Hoods



**Traditional** AG60 Available in matching colours

53.4

# Hob configurations

l Burner	PN60	E3 CODE	Max Load W	Gas CODE	Max Load W
	4 Burner	PN60E3	2650	PN60VG	1740
Induction Zones	4 Induction Zones	PNI60E3	10050		
		Width	mm Height mn	n Depth mm	Oven Litres

440

350

450



# **Majestic Roma Collection**

The Majestic collection combines the very best in Italian flair with the style of an impressive American range cooker. The Majestic is a deeper cooker and comes in a wide range of American sizes for customers wanting a real statement appliance in their kitchen.

The Majestic Roma oozes sophistication with modern styling and would provide a stunning centrepiece to any contemporary kitchen. The Majestic Roma range cookers feature modern stainless steel handles and control knobs as well as a contoured fascia design. Majestic Roma range cookers are fitted with stainless steel height adjustable feet as standard.

Majestic Roma range cookers are available in a wide choice of colours including stainless steel,

matt black, cream, white, burgundy, green and blue and are available with up 7 hob configurations to choose from. The Majestic Roma comes in varying sizes starting at the compact 70cm wide (28") range cooker increasing up to the mighty 150cm (60") wide Majestic Roma.

The Majestic Roma range cookers all feature the next level in ILVE range cooker technology including oven temperature probes, soft-close storage drawers and dual control wok burners. Majestic Roma cookers can be built with either E3 digital precision temperature control in electric ovens or a fanned gas oven option, providing complete versatility based on the way that you cook.

Built-in hobs

Hoods

# (i) ILVE

# $\mathbf{O}$ O O



Majestic Roma 150cm

### Features

- E3 digital temperature controls in both ovens
- Temperature range from 30°C to 300°C
- Oven temperature probe (E3 only)
- 2 multifunction ovens with 9 cooking settings
- Dual ring wok burner with individual ۰ ring control
- Programmable timers in both ovens
- Fascia cooling fan keeps controls
- cool • Quick start rapid heat up
- One-handed ignition control
- Flame failure devices
- Individual cast iron pan supports •

- Unique high efficiency solid brass burners
- Catalytic "stay-clean" liners to roof, . rear and sides of both ovens
- Rounded hob top corners
- Pull down oven doors with removable glass for easy cleaning
- Full width storage drawer with soft close
- Triple-glazed, cool to touch doors
- Height adjustable stainless steel feet Child safety lock
- Rotisserie fitting in left hand oven
- 2 wire shelves, a grill pan and a trivet in both ovens

# Accessories

- Telescopic sliding oven shelves
- Stainless steel back panel and warming shelf .
- Stainless steel plinth kit
- Cast-iron griddles

### Hoods



### Majestic AM150

10 8011		
	10 11117	

	Fry Тор	MT150	E3 CODE	I	Max Load W		Gas CODE	Max Load W
O · O		Fry Тор	MT150FD	)E3 !	5550		MT150FDVG	4950
	Fry Top +	Fry Top + Coup de Feu	MT150FS	DE3	5550		MT150FSDVG	4950
	Coup de Feu	Coup de Feu	MT150SD	)E3 !	5550		MT150SDVG	4950
		Barbecue	MT150BD	DE3	8200		MT150BDVG	7600
	Coup de Feu	Fry Top + Electric Fryer	MT150FR	DE3	7850			
	Barbecue		v	Vidth mm	Height r	nm	Depth mm	Oven Litres
$\bigcirc  \bullet  \bullet  \bullet  \bullet  \bullet  \bullet  \bullet  \bullet  \bullet  $		Cooker Dimensions	1	511	870 - 93	0	700	
		Left Oven Internal Dimensi	ions 6	40	350		450	78.6
	Fry Top + Electric Fryer	Right Oven Internal Dimen	sions 4	40	350		450	53.4

# Majestic Roma 120cm 70/40

# 

MTS120



Colours	Trim
Stainless Steel	Stainless Steel
Matt Black	
White	
Cream	
Burgundy	
Blue	
Green	
Colour matchi	ing
E3 temperatu control	re

### Features

- E3 digital temperature controls in both ovens
- Temperature range from 30°C to 300°C
- Oven temperature probe (E3 only)
- Left hand multifunction oven with 9 cooking settings
- Right hand conventional oven with 5 functions including rotisserie
- Dual ring wok burner with individual ring control
- Programmable timers in both ovens
- Fascia cooling fan keeps controls cool
- Quick start rapid heat up
- One-handed ignition control
- Flame failure devices

**Hob configurations** 

Individual cast iron pan supports

### Unique high efficiency solid brass burners

- Catalytic "stay-clean" liners to roof, rear and sides of both ovens
- Rounded hob top corners
- Pull down oven doors with
- removable glass for easy cleaning
  Full width storage drawer with soft close
- Triple-glazed, cool to touch doors
- Height adjustable stainless steel feet
- Child safety lock
- Rotisserie in both ovens
- 2 wire shelves, grill pan and trivet in the left oven
- 1 wire shelf, grill pan and trivet in the right oven

# Accessories

- Telescopic sliding oven shelves
- Stainless steel back panel and warming shelf
- Stainless steel plinth kit
- Cast-iron griddles

# Hoods



**Majestic** AM120



Ø

7 Burner

Fry Top



Barbecue



Fry Top + Electric Fryer

MTS120	E3 CODE	Max Load W	Gas CODE	Max Load W
7 Burner	MTS1207DE3	4800	MTS1207DVG	4200
Fry Тор	MTS120FDE3	4800	MTS120FDVG	4200
Coup de Feu	MTS120SDE3	4800	MTS120SDVG	4200
Barbecue	MTS120BDE3	7450	MTS120BDVG	6850
Fry Top + Electric Fryer	MTS120FRDE3	7100		

	Width mm	Height mm	Depth mm	Oven Litres
Cooker Dimensions	1216	870 - 930	700	
Left Oven Internal Dimensions	540	350	450	67.3
<b>Right Oven Internal Dimensions</b>	360	350	450	43.7

Built-in hobs

Hoods

Majestic Roma 120cm 90/30

# 

# 



# Features

- E3 digital temperature controls in both ovens
- Temperature range from 30°C to 300°C
- Oven temperature probe (E3 only)Left hand multifunction oven with 9
- cooking settings
- Right hand conventional oven with 5 functions including rotisserie
- Dual ring wok burner with individual ring control
- Programmable timers in both ovens
- Fascia cooling fan keeps controls cool
- Quick start rapid heat up
- One-handed ignition control
- Flame failure devices

**Hob configurations** 

C

Individual cast iron pan supports

Ó

0

- Unique high efficiency solid brass
   burners
- Catalytic "stay-clean" liners to roof, rear and sides of both ovens
- Rounded hob top corners
- Pull down oven doors with removable glass for easy cleaning
- Full width storage drawer with soft close
- Triple-glazed, cool to touch doors
- Height adjustable stainless steel feet
- Child safety lock
- Rotisserie in both ovens
- 2 wire shelves, grill pan and trivet in the left oven
- 1 wire shelf, grill pan and trivet in the right oven

# Accessories

- Telescopic sliding oven shelves
- Stainless steel back panel and warming shelf
- Stainless steel plinth kit
- Cast-iron griddles

# Hoods



Majestic AM120

MT120	E3 CODE	Max Load W	Gas CODE	Max Load W
7 Burner	MT1207DE3	4600	MT1207DVG	4000
Fry Top	MT120FDE3	4600	MT120FDVG	4000
Coup de Feu	MT120SDE3	4600	MT120SDVG	4000
Barbecue	MT120BDE3	7520	MT120BDVG	6650
Fry Top + Electric Fryer	MT120FRDE3	6900		

	Width mm	Height mm	Depth mm	Oven Litres
Cooker Dimensions	1216	870 - 930	700	
Left Oven Internal Dimensions	640	350	450	78.6
<b>Right Oven Internal Dimensions</b>	260	350	450	30.8

49





Fry Top + Electric Fryer

7 Burner

Fry Top

Coup de Feu

# Majestic Roma 100cm Twin

# 

MTD100



Colours	Trim
Stainless Steel	Stainless Steel
Matt Black	
White	
Cream	
Burgundy	
Blue	
Green	
Colour matchi	ing
E3 temperatur control	re

### Features

- E3 digital temperature controls in both ovens
- Temperature range from 30°C to 300°C
- Oven temperature probe (E3 only)
- Left hand multifunction oven with 9 cooking settings
- Right hand conventional oven with 5 functions including rotisserie
- Dual ring wok burner with individual ring control
- Programmable timers in both ovens
- Fascia cooling fan keeps controls cool
- Quick start rapid heat up
- One-handed ignition control
- Flame failure devices

**Hob configurations** 

0

0

Ο

.....

0

•

Individual cast iron pan supports

6 Burner

Fry Top

6 Zone Induction

Coup de Feu

Barbecue

- Unique high efficiency solid brass burners
- Catalytic "stay-clean" liners to roof, rear and sides of both ovens
- Rounded hob top corners
- Pull down oven doors with
- removable glass for easy cleaningFull width storage drawer with soft close
- Triple-glazed, cool to touch doors
- Height adjustable stainless steel feet
- Child safety lock
- Rotisserie in right hand oven
- 2 wire shelves, grill pan and trivet in the left oven
- 1 wire shelf, grill pan and trivet in the right oven

# Accessories

- Telescopic sliding oven shelves
- Stainless steel back panel and warming shelf
- Stainless steel plinth kit
- Cast-iron griddles

# Hoods



**Majestic** AM100

MTD100	E3 CODE	Max Load W	Gas CODE	Max Load W
6 Burner	MTD1006DE3	4550	MTD1006DVG	3640
Fry Тор	MTD100FDE3	4550	MTD100FDVG	3640
6 Zone Induction	MTDI100DE3	15650		
Coup de Feu	MTD100SDE3	4550	MTD100SDVG	3640
Barbecue	MTD100BDE3	7200	MTD100BDVG	6290
2 Zone Induction	MTD100IDE3	8250		
Electric Fryer	MTD100RDE3	6850		

	Width mm	Height mm	Depth mm	Oven Litres
Cooker Dimensions	1000	870 - 930	700	
Left Oven Internal Dimensions	440	350	450	53.4
<b>Right Oven Internal Dimensions</b>	260	350	450	30.8

Electric Fryer

2 Zone Induction

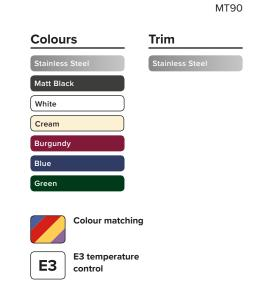
Built-in hobs

Hoods

Majestic Roma 90cm Single

# 





### Features

- E3 digital temperature controls in both ovens
- Temperature range from 30°C to 300°C
- Oven temperature probe (E3 only)Multifunction oven with 9 cooking
- settingsDual ring wok burner with individual
- ring control
- Programmable timers in both ovens
- Fascia cooling fan keeps controls cool
- Quick start rapid heat up
- One-handed ignition control
- Flame failure devices
- Individual cast iron pan supports

- Unique high efficiency solid brass burners
- Catalytic "stay-clean" liners to roof, rear and sides of oven
- Rounded hob top corners
- Pull down oven door with removable glass for easy cleaning
- Full width storage drawer with soft close
- Triple-glazed, cool to touch door
- Height adjustable stainless steel feet
- Child safety lock
- Full width rotisserie
- 2 wire shelves, grill pan and trivet in the oven

# Accessories

- Telescopic sliding oven shelves
- Stainless steel back panel and warming shelf
- Stainless steel plinth kit
- Cast-iron griddles

### Hoods



Majestic AM90

### Hob configurations

101101101101101	6 Burner		1			1	
	o burner	MT90	E3 CO	DE	Max Load W	Gas CODE	Max Load W
0.0		6 Burner	MT906	6DE3	2900	MT906DVG	2300
	5 Burner	5 Burner	МТ90	DE3	2900	MT90DVG	2300
O ·		Fry Top	MT90	DE3	2900	MT90FDVG	2300
	Fry Тор	5 Zone Induction	MTI90	DE3	12700		
<b>o</b>		Barbecue	MT90	BDE3	5550	MT90BDVG	4950
	5 Zone Induction	2 Zone Induction	MT90I	DE3	6600		
	Electric Fryer	MT90	RDE3	5200			
	Barbecue					Denth mm	Over Litree
O ·				Width mm		Depth mm	Oven Litres
KIX KIX	2 Zone Induction	Cooker Dimensions		911	870 - 930	700	
$\mathbf{O}$		Main Oven Internal Dime	nsions	650	350	450	78.6

Electric Fryer

# Majestic Roma 76cm Single

# 

MT76



Colours	Trim
Stainless Steel	Stainless Steel
Matt Black	
White	
Cream	
Burgundy	
Blue	
Green	
Colour match	ing
E3 temperatu	Ire

### Features

- E3 digital temperature controls in both ovens
- Temperature range from 30°C to 300°C
- Oven temperature probe (E3 only)Multifunction oven with 9 cooking
- Dual ring wok burner with individual
- ring control
- Programmable timers in both ovens
- Fascia cooling fan keeps controls cool
- Quick start rapid heat up
- One-handed ignition control
- Flame failure devices
- Individual cast iron pan supports

- Unique high efficiency solid brass burners
- Catalytic "stay-clean" liners to roof, rear and sides of oven
- Rounded hob top corners
- Pull down oven door with removable glass for easy cleaning
- Full width storage drawer with soft close
- Triple-glazed, cool to touch door
- Height adjustable stainless steel feet
- Child safety lock
- Full width rotisserie
- 2 wire shelves, grill pan and trivet in the oven

# Accessories

- Telescopic sliding oven shelves
- Stainless steel back panel and warming shelf
- Stainless steel plinth kit

# Hoods



**Majestic** AM76



MT76	E3 CODE	Max Load W	Gas CODE	Max Load W
5 Burner	MT76DE3	2900	MT76DVG	2300
	Width mn	n Height mm	Depth mm	Oven Litres
Cooker Dimensions	Width mn 760	<b>Height mm</b> 870 - 930	Depth mm	Oven Litres

Built-in hobs

Hoods

# 

# 

# Features

- E3 digital temperature controls in both ovens
- Temperature range from 30°C to 300°C
- Oven temperature probe (E3 only)Multifunction oven with 9 cooking
- settings
- Dual ring wok burner with individual ring control
- Programmable timers in both ovens
- Fascia cooling fan keeps controls cool
- Quick start rapid heat up
- One-handed ignition control
- Flame failure devices

- Individual cast iron pan supports
- Unique high efficiency solid brass
   burners
- Catalytic "stay-clean" liners to roof, rear and sides of oven
- Rounded hob top corners
- Pull down oven door with removable glass for easy cleaning
- Full width storage drawer with soft close
- Triple-glazed, cool to touch door
- Height adjustable stainless steel feet
- Child safety lock
- 2 wire shelves, grill pan and trivet in the oven

# Majestic Roma 70cm Single



# Accessories

- Telescopic sliding oven shelves
- Stainless steel back panel and warming shelf
- Stainless steel plinth kit
- Cast-iron griddles

# Hoods



Majestic AM70



M70	E3 CODE	Max Load W	Gas CODE	Max Load W
4 Burner	MT70DE3	2650	MT70DVG	1740

	Width mm	Height mm	Depth mm	Oven Litres
Cooker Dimensions	700	870 - 930	700	
Main Oven Internal Dimensions	440	350	450	53.4



# **Majestic Milano Collection**

The Majestic range combines the very best in Italian flair with the style of an impressive American range cooker. The Majestic is a deeper cooker and comes in a wide range of American sizes for customers wanting a real statement appliance in their kitchen.

The Majestic Milano has all the style of the traditional Milano range cooker but with extra options and extravagant finishes. Majestic Milanos have embellished chrome or brass handles, control knobs and outer door trim and feature traditional style feet, giving the range cooker an sophisticated yet classic feel.

Available with brass or chrome trim as standard with the option to upgrade to antique bronze as an additional extra, the Majestic Milano also has a wide choice of colour options including matt black, stainless steel, white, cream, blue, burgundy and green. Elegant, ornate feet and matching handrails are also available as accessories in matching finishes, enabling the Majestic Milano to truly shine with Italian style.

The Majestic Milano collection has 5 widths to choose from ranging from the impressive 150cm (60") cooker to the slim 70cm (28") range cooker and has up to 7 possible hob configurations.

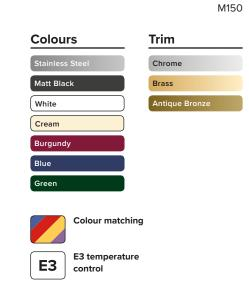
Majestic Milano range cookers all feature ILVE's most advanced cooking technology including dual control wok burners, oven temperature probes and soft-close storage drawers. Majestic Milano range cookers are available with either electric ovens with E3 precision temperature control or fanned gas ovens, offering complete versatilty based on individual cooking preferences.

Built-in hobs

Hoods

# 

# 



Majestic Milano 150cm

### Features

- E3 digital temperature controls in both ovens
- Temperature range from 30°C to 300°C
- Oven temperature probe (E3 only)
- 2 multifunction ovens with 9 cooking settings
- Dual ring wok burner with individual ring control
- Programmable timers in both ovens
- Fascia cooling fan keeps controls
- coolQuick start rapid heat up
- One-handed ignition control
- Flame failure devices
- Individual cast iron pan supports

- Unique high efficiency solid brass burners
- Catalytic "stay-clean" liners to roof, rear and sides of both ovens
- Rounded hob top corners
- Pull down oven doors with
- removable glass for easy cleaning
   Full width storage drawer with soft close
- Triple-glazed, cool to touch doors
- Solid metal feet
- Child safety lock
- Rotisserie fitting in left hand oven
- 2 wire shelves, a grill pan and a trivet in both ovens

### Accessories

- Telescopic sliding oven shelves
- Stainless steel back panel and warming shelf
- Cast-iron griddles

### Hoods



	Fry Тор	M150	E3 COD	Ε	Max L	oad W	Gas CODE	Max Load W
<b>O</b>		Fry Тор	M150F	DE3	5550		M150FDVG	4950
	Fry Top +	Fry Top + Coup de Feu	M150F5	SDE3	5550		M150FSDVG	4950
	Coup de Feu	Coup de Feu	M150S	DE3	5550		M150SDVG	4950
		Barbecue	M150BI	DE3	8200		M150BDVG	7600
	Coup de Feu	Fry Top + Electric Fryer	M150FF	RDE3	7850			
$\bigcirc \bigcirc $								
	Barbecue			Width mm	1	Height mm	Depth mm	Oven Litres
		Cooker Dimensions		1511		920	700	
		Left Oven Internal Dimensi	ons	640		350	450	78.6
	Fry Top + Electric Fryer	Right Oven Internal Dimen	sions	440		350	450	53.4

# Majestic Milano 120cm 70/40

# 

MS120





# Features

- E3 digital temperature controls in both ovens
- Temperature range from 30°C to 300°C
- Oven temperature probe (E3 only)
- Left hand multifunction oven with 9 cooking settings
- Right hand conventional oven with 5 functions including rotisserie
- Dual ring wok burner with individual ring control
- Programmable timers in both ovens
- Fascia cooling fan keeps controls cool
- Quick start rapid heat up
- One-handed ignition control
- Flame failure devices
- Individual cast iron pan supports

### Unique high efficiency solid brass burners

- Catalytic "stay-clean" liners to roof, rear and sides of both ovens
- Rounded hob top corners
- Pull down oven doors with
- removable glass for easy cleaning
  Full width storage drawer with soft close
- Triple-glazed, cool to touch doors
- Solid metal feet
- Child safety lock
- Rotisserie in both ovens
- 2 wire shelves, grill pan and trivet in the left oven
- 1 wire shelf, grill pan and trivet in the right oven

# Accessories

- Telescopic sliding oven shelves
- Stainless steel back panel and warming shelf
- Cast-iron griddles

# Hoods



MS120	E3 CODE	Max Load W	Gas CODE	Max Load W
7 Burner	MS1207DE3	4800	MS1207DVG	4200
Fry Top	MS120FDE3	4800	MS120FDVG	4200
Coup de Feu	MS120SDE3	4800	MS120SDVG	4200
Barbecue	MS120BDE3	7450	MS120BDVG	6850
Fry Top + Electric Fryer	MS120FRDE3	7100		

	Width mm	Height mm	Depth mm	Oven Litres
Cooker Dimensions	1216	920	700	
Left Oven Internal Dimensions	540	350	450	67.3
<b>Right Oven Internal Dimensions</b>	360	350	450	43.7

**Hob configurations** 

Coup de Feu





Fry Top + Electric Fryer

Fry Top

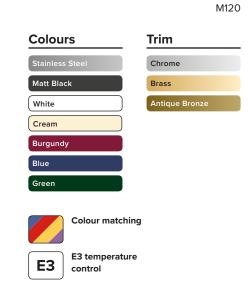
Built-in hobs

Hoods

Majestic Milano 120cm 90/30

# 

# 



# Features

- E3 digital temperature controls in both ovens
- Temperature range from 30°C to 300°C
- Oven temperature probe (E3 only)
- Left hand multifunction oven with 9 cooking settings
- Right hand conventional oven with 5 functions including rotisserie
- Dual ring wok burner with individual ring control
- Programmable timers in both ovens
- Fascia cooling fan keeps controls cool
- Quick start rapid heat up
- One-handed ignition control
- Flame failure devices

**Hob configurations** 

Individual cast iron pan supports

0

0

7 Burner

Fry Top

Coup de Feu

Barbecue

- Unique high efficiency solid brass burners
- Catalytic "stay-clean" liners to roof, rear and sides of both ovens
- Rounded hob top corners
- Pull down oven doors with removable glass for easy cleaning
- Full width storage drawer with soft close
- Triple-glazed, cool to touch doors
- Solid metal feet
- Child safety lock
- Rotisserie in both ovens
- 2 wire shelves, grill pan and trivet in the left oven
- 1 wire shelf, grill pan and trivet in the right oven

# Accessories

- Telescopic sliding oven shelves
- Stainless steel back panel and warming shelf
- Cast-iron griddles

# Hoods



Majestic AM120

M120	E3 CODE	Max Load W	Gas CODE	Max Load W
7 Burner	M1207DE3	4600	M1207DVG	4000
Fry Тор	M120FDE3	4600	M120FDVG	4000
Coup de Feu	M120SDE3	4600	M120SDVG	4000
Barbecue	M120BDE3	7520	M120BDVG	6650
Fry Top + Electric Fryer	M120FRDE3	6900		

	Width mm	Height mm	Depth mm	Oven Litres
Cooker Dimensions	1216	920	700	
Left Oven Internal Dimensions	640	350	450	78.6
<b>Right Oven Internal Dimensions</b>	260	350	450	30.8

Fry Ele

=ry Top	+
Electric	Fryer
	-

# Majestic Milano 100cm Twin

# 

MD100





### Features

- E3 digital temperature controls in both ovens
- Temperature range from 30°C to 300°C
- Oven temperature probe (E3 only)
- Left hand multifunction oven with 9 cooking settings
- Right hand conventional oven with 5 functions including rotisserie
- Dual ring wok burner with individual ring control
- Programmable timers in both ovens
- Fascia cooling fan keeps controls cool
- Quick start rapid heat up
- One-handed ignition control
- Flame failure devices

- Individual cast iron pan supports
- Unique high efficiency solid brass burners
- Catalytic "stay-clean" liners to roof, rear and sides of both ovens
- Rounded hob top corners
- Pull down oven doors with removable glass for easy cleaning
- Full width storage drawer with soft close
- Triple-glazed, cool to touch doors
- Solid metal feet
- Child safety lock
- 2 wire shelves, grill pan and trivet in the left oven
- 1 wire shelf, grill pan and trivet in the right oven

# Accessories

- Telescopic sliding oven shelves
- Stainless steel back panel and warming shelf
- Cast-iron griddles

# Hoods





6 Burner	MD100	E3 CODE	N	Aax Load W	Gas CODE	Max Load W
<b>O</b> · <b>O</b>	6 Burner	MD1006D	E3 4	1550	MD1006DVG	3640
• Fry Top	Fry Top	MD100FD	E3 4	1550	MD100FDVG	3640
<b>O</b>	6 Zone Induction	MDI100DE	3 1	5650		
6 Zone Induction	Coup de Feu	MD100SD	E3 4	1550	MD100SDVG	3640
	Barbecue	MD100BD	E3 7	200	MD100BDVG	6290
	2 Zone Induction	MD100IDE	3 8	3250		
Coup de Feu	Electric Fryer	MD100RD	E3 6	850		
Barbecue		w	/idth mm	Height mm	Depth mm	Oven Litres
<b>O</b>	Cooker Dimensions	10	000	920	700	
2 Zone Induction	Left Oven Internal Dimens	ions 44	40	350	450	53.4
	Right Oven Internal Dimer	nsions 20	60	350	450	30.8
Electric Fryer						

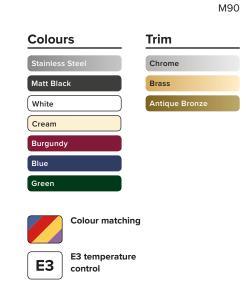
Built-in hobs

Hoods

Majestic Milano 90cm Single

# **(i)**ILVE

# 0000000 0 (1223)



### Features

- E3 digital temperature controls in both ovens
- Temperature range from 30°C to 300°C
- Oven temperature probe (E3 only) Multifunction oven with 9 cooking
- settings Dual ring wok burner with individual ring control
- Programmable timers in both ovens
- Fascia cooling fan keeps controls
- cool
- · Quick start rapid heat up
- One-handed ignition control .
- Flame failure devices

Hob configurations

Ο

0

0

Ŧ. .

O

Individual cast iron pan supports • Unique high efficiency solid brass • burners

6 Burner

5 Burner

Fry Top

Barbecue

### · Catalytic "stay-clean" liners to roof, rear and sides of oven

- Rounded hob top corners
- Pull down oven door with removable glass for easy cleaning
- Full width storage drawer with soft close
- Triple-glazed, cool to touch door
- Solid metal feet
- Child safety lock
- Full width rotisserie
- 2 wire shelves, grill pan and trivet in the oven

### Accessories

- Telescopic sliding oven shelves
- Stainless steel back panel and warming shelf •
- ۰ Cast-iron griddles

# Hoods



Majestic AM90

### M90 E3 CODE Max Load W Gas CODE Max Load W 6 Burner M906DE3 2900 M906DVG 2300 M90DE3 M90DVG 2300 5 Burner 2900 M90FDE3 2900 M90FDVG 2300 Fry Top MI90DE3 12700 5 Zone Induction Barbecue M90BDE3 5550 M90BDVG 4950 M90IDE3 6600 2 Zone Induction Electric Fryer M90RDE3 5200

	Width mm	Height mm	Depth mm	Oven Litres
Cooker Dimensions	911	920	700	
Main Oven Internal Dimensions	650	350	450	78.6

Electric Fryer

2 Zone Induction

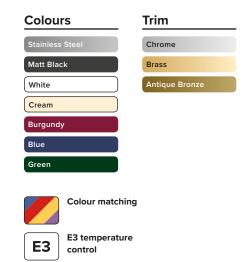
5 Zone Induction

# Majestic Milano 76cm Single

# 

M76





### Features

- E3 digital temperature controls in both ovens
- Temperature range from 30°C to 300°C
- Oven temperature probe (E3 only)Multifunction oven with 9 cooking
- Mathureion over with 5 cooking settings
  Dual ring wok burner with individual
- ring control
- Programmable timers in both ovens
- Fascia cooling fan keeps controls cool
- Quick start rapid heat up
- One-handed ignition control
- Flame failure devices

**Hob configurations** 

Individual cast iron pan supports

5 Burner

- Unique high efficiency solid brass burners
- Catalytic "stay-clean" liners to roof, rear and sides of oven
- Rounded hob top corners
- Pull down oven door with removable glass for easy cleaning
- Full width storage drawer with soft close
- Triple-glazed, cool to touch door
- Solid metal feet
- Child safety lock
- Full width rotisserie
- 2 wire shelves, grill pan and trivet in the oven

# Accessories

- Telescopic sliding oven shelves
- Stainless steel back panel and warming shelf

# Hoods



M76	E3 CODE	Max Lo	oad W	Gas CODE	Max Load W
5 Burner	M76DE3	2900		M76DVG	2300
	Widt	hmm l	Height mm	Depth mm	Oven Litres
Cooker Dimensions	Widt 760		Height mm 920	Depth mm	Oven Litres

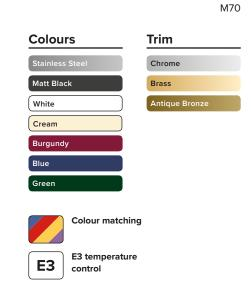
Built-in hobs

Hoods

Majestic Milano 70cm Single

# 

# 



### Features

- E3 digital temperature controls in both ovens
- Temperature range from 30°C to 300°C
- Oven temperature probe (E3 only)Multifunction oven with 9 cooking
- settingsDual ring wok burner with individual
- ring control
- Programmable timers in both ovens
- Fascia cooling fan keeps controls cool
- Quick start rapid heat up
- One-handed ignition control
- Flame failure devices

- Individual cast iron pan supports
- Unique high efficiency solid brass burners
- Catalytic "stay-clean" liners to roof, rear and sides of oven
- Rounded hob top corners
- Pull down oven door with removable glass for easy cleaning
- Full width storage drawer with soft close
- Triple-glazed, cool to touch door
- Solid metal feet
- Child safety lock
- 2 wire shelves, grill pan and trivet in the oven

# Accessories

- Telescopic sliding oven shelves
- Stainless steel back panel and warming shelf
- Cast-iron griddles

# Hoods



Majestic AM70



M70	E3 CODE	Max Load W	Gas CODE	Max Load W
4 Burner	M70DE3	2650	M70DVG	1740

	Width mm	Height mm	Depth mm	Oven Litres
Cooker Dimensions	700	920	700	
Main Oven Internal Dimensions	440	350	450	53.4



# **Moderna Collection**

The Moderna Collection is a range of stylish, contemporary cookers offering exceptional value for money. Available in Stainless Steel or Matt Black and in 90cm or 100cm, the Moderna comes with a choice of 6 gas burners or 4 burners and the very popular Fry Top hob options. All Moderna cookers are A rated for efficiency.

Built-in hobs

Hoods

# 

# 

### Features

- Programmable timer in the main oven
- Fascia cooling fan keeps controls cool
- Quick start rapid heat up
- One-handed ignition control
- Flame failure devices
- Individual cast iron pan supports
- Unique high efficiency solid brass
   burners
- Catalytic "stay-clean" liners on roof of both ovens

- Pull down oven doors with removable glass for easy cleaning
- Full width storage compartment
- Triple-glazed, cool to touch doors
- Height adjustable stainless steel feet
- Rotisserie in right hand oven
- 2 wire shelves, grill pan and trivet in the left oven
- 1 wire shelf, grill pan and trivet in the right oven

# Moderna 100cm Twin

PD100

Colours	Trim
Stainless Steel	Stainless Steel
Matt Black	


# Accessories

- Telescopic sliding oven shelves
- Stainless steel back panel
- Plinth kit
- Cast-iron griddles
- Catalytic self-clean liners

### Hoods



Classic AGK100



PD100	MP CODE	Max Load W
6 Burner	PD1006MP	4550
Fry Top	PD100FMP	4550

	Width mm	Height mm	Depth mm	Oven Litres
Cooker Dimensions	1000	850 - 910	600	
Left Oven Internal Dimensions	440	350	450	53.4
<b>Right Oven Internal Dimensions</b>	360	350	450	43.7

# Moderna 90cm Twin

# 

Trim Stainless Stee

PD90



# Features

- Programmable timer in the main oven
- Fascia cooling fan keeps controls cool
- Quick start rapid heat up
- One-handed ignition control
- Flame failure devices
- Individual cast iron pan supports
- Unique high efficiency solid brass
   burners
- Catalytic "stay-clean" Liners on roof of both ovens

- Pull down oven doors with removable glass for easy cleaning
- Full width storage compartment
- Triple-glazed, cool to touch doors
- Height adjustable stainless steel feet
- Rotisserie in right hand oven
- 2 wire shelves, grill pan and trivet in the left oven
- 1 wire shelf, grill pan and trivet in the right oven

# Accessories

Telescopic sliding oven shelves

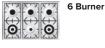
Colours

Stainless Steel Matt <u>Black</u>

- Stainless steel back panel
- Plinth kit
- Cast-iron griddles
- Catalytic self-clean liners

# Hoods







PD90	E3 CODE	Max Load W
6 Burner	PD906MP	4350
Fry Top	PD90FMP	4350

	Width mm	Height mm	Depth mm	Oven Litres
Cooker Dimensions	900	850 - 910	600	
Left Oven Internal Dimensions	440	350	450	53.4
<b>Right Oven Internal Dimensions</b>	260	350	450	30.8

Built-in hobs

Hoods

P90

# 



### Features

- Programmable oven timer
- Fascia cooling fan keeps controls cool
- Quick start rapid heat up
- One-handed ignition control
- Flame failure devices
- Individual cast iron pan supports
- Unique high efficiency solid brass burners
- Catalytic "stay-clean" Liners on roof of both ovens
- Pull down oven door with removable glass for easy cleaning
- Full width storage compartment
- Triple-glazed, cool to touch door
- Height adjustable stainless steel feet
   Ca
- Full width rotisserie
- 2 wire shelves, grill pan and trivet

# Moderna 90cm Single

### Accessories

- Telescopic sliding oven shelves
- Stainless steel back panel
- Plinth kit
- Cast-iron griddles
- Catalytic self-clean liners

### Hoods



Classic AGK90

# Hob configurations



P90	E3 CODE	Max Load W	
6 Burner	P906MP	2900	
Fry Тор	P90FMP	2900	

	Width mm	Height mm	Depth mm	Oven Litres
Cooker Dimensions	1216	870 - 930	700	
Left Oven Internal Dimensions	640	350	450	78.6
<b>Right Oven Internal Dimensions</b>	260	350	450	30.8

65



# **Ultimo Collection**

The Ultimo Collection features all of the cooking functions of the premium collections but with traditional temperature controls. Available in Stainless Steel or Gloss Black and in 90cm or 100cm versions, the Ultimo features a powerful 6 burner hob. This cooker offers great value for money whilst still offering the very latest in cooking technology.

Built-in hobs

Hoods

Colours

Stainless Steel Gloss Black

# 

# Ultimo 100cm XG

Trim Stainless Steel KT100



# Features

- Programmable timer in the main oven
- Fascia cooling fan keeps controls cool
- Quick start rapid heat up
- One-handed ignition control
- Flame failure devices
- Cast iron pan supports
- Unique high efficiency solid brass burners
- Pull down oven doors with removable glass for easy cleaning

- Double-glazed oven doors
- Rotisserie in right hand oven
- 2 wire shelves, grill pan and trivet in the left oven
- 1 wire shelf, grill pan and trivet in the right oven
- Separate Grill compartment with telescopic grill pan
- Plinth kit included

# Accessories

- Telescopic sliding oven shelves
- Stainless steel back panel
- Catalytic self-clean Liners

### Hoods



Classic

AGK100

Kant Head Head	6 Burner	КТ100	МР СС	DDE N	Max Load W		
		6 Burner	KT100	6MP 7	7050		
				Width mm	Height mm	Depth mm	Oven Litres
		Left Oven Internal Dimens	sions	440	350	450	53.4

			2 op	••••
Left Oven Internal Dimensions	440	350	450	53.4
<b>Right Oven Internal Dimensions</b>	360	350	450	43.7
Extra Grill Internal Dimensions	440	150	450	20.2

# Ultimo 100cm Twin

# 

Trim

Stainless Stee

KD100



# Features

- Programmable timer in the main oven
- Fascia cooling fan keeps controls cool
- Quick start rapid heat up
- One-handed ignition control
- Flame failure devices
- Cast iron pan supports
- Unique high efficiency solid brass burners
- Pull down oven doors with removable glass for easy cleaning
- Double-glazed oven doors
- Height adjustable stainless steel feet
- Rotisserie in right hand oven
- 2 wire shelves, grill pan and trivet in the left oven
- 1 wire shelf, grill pan and trivet in the right oven

# Accessories

Telescopic sliding oven shelves

Colours

Stainless Steel

Gloss Black

- Stainless steel back panel
- Catalytic self-clean liners
- Plinth kit

### Hoods





KD100	E3 CODE	Max Load W
6 Burner	KD1006MP	4550

	Width mm	Height mm	Depth mm	Oven Litres
Cooker Dimensions	900	850 - 910	600	
Left Oven Internal Dimensions	440	350	450	53.4
<b>Right Oven Internal Dimensions</b>	260	350	450	30.8

Built-in hobs

Hoods

Colours

Stainless Steel

Gloss Black

KD90

Ultimo 90cm Twin

Trim Stainless Stee

# 

# 

### Features

- Programmable timer in the main oven
- Fascia cooling fan keeps controls cool
- Quick start rapid heat up
- One-handed ignition control
- Flame failure devices
- Cast iron pan supports
- Unique high efficiency solid brass
   burners
- Pull down oven doors with removable glass for easy cleaning
- Double-glazed oven doors
- Height adjustable stainless steel feet
- Rotisserie in right hand oven
- 2 wire shelves, grill pan and trivet in the left oven
- 1 wire shelf, grill pan and trivet in the right oven

### Accessories

- Telescopic sliding oven shelves
- Stainless steel back panel
- Catalytic self-clean liners
- Plinth kit

### Hoods



Classic AGK90



	Width mm	Height mm	Depth mm	Oven Litres
Cooker Dimensions	900	850 - 910	600	
Left Oven Internal Dimensions	440	350	450	53.4
<b>Right Oven Internal Dimensions</b>	260	350	450	30.8

# **Built in ovens**



Built-in hobs

Hoods

Accessories

60cm Slim Single Built-In Pyrolytic Oven

function

• Halogen oven light

Dimensions

• Quadruple-glazed, cool to

• 2 wire shelves and grill

touch oven door

Child safety lock

pan

• 3500 W

# 

Colours

Stainless Ste

600SLPY



Trim

### Features

۰	Self-cleaning pyrolytic function at 470°C	٠	Fascia cooling fan keeps controls cool
۰	9 cooking functions	۰	Quick start rapid heat up
•	E3 digital oven	٠	Double speed cooling

temperature control Touch control digital display with

programmable timer

# Accessories

Telescopic sliding oven shelves .

	Width mm	Height mm	Depth mm	Oven Litres
Cooker Dimensions	596	596	550	
Main Oven Internal Dimensions	440	350	450	53.4

# 

# 60cm Slim 645 Single Built-In Oven

645SLE3



Trim

Stainless Steel

Colours

Stainless Steel

Features

Cooker Dimensions	Width mm 596	Height mm 455	Depth mm 550	Oven Litres
<ul> <li>E3 digital oven temperature control</li> <li>Temperature range from 30°C to 300°C</li> <li>9 cooking functions</li> </ul>	<ul> <li>Fascia co controls c</li> </ul>	rt rapid heat up	touch o Child sa	lazed, cool to ven door afety lock helf and grill pan /

Main Oven Internal Dimensions 440 230 450 35.1

# 60cm Slim 645 Single Built-In Pizza Oven



• Quadruple-glazed, cool to touch oven door Child safety lock • Pizza cooking oven

furniture with stainless

steel pizza paddle • 1 wire shelf and grill pan

2900 W

٠

645SLVE4



### Features

0	E3 digital oven temperature control	۰	Double speed cooling motor
۰	Special pizza function - creates the perfect		9 cooking functions Programmable oven timer
	settings to cook fresh Italian style pizzas	۰	Fascia cooling fan keeps controls cool
۰	Temperature range from 30°C to 400°C	0	Quick start rapid heat up

up Halogen oven light

Colours	Trim
Stainless Steel	Stainle

	Width mm	Height mm	Depth mm	Oven Litres
Cooker Dimensions	596	455	550	
Main Oven Internal Dimensions	440	230	450	35.1

# 60cm Slim 645 Built-In Steam Oven

ss Steel

645LTKST



Features

۰	Steam Oven
۰	4 Cooking levels

- Digital display
- Dedicated steam
- generator

۰	1.2 litre tank
	I falle and a second

Halogen oven light

Defrost function

- Pressurised ventilation • Water shortage display

۰	Limescale cleaning cycle warning
	Child Safety Lock
٠	2 stainless steel drip pans
	1500 W

ILVE

	Width mm	Height mm	Depth mm	Oven Litres
Cooker Dimensions	596	455	550	
Main Oven Internal Dimensions	440	230	450	35.1



Trim Stainless Steel

Built-in hobs

Hoods

Dimensions

645LTKCW

## 

North Contraction	

Cooker Dimensions	Width mm 596	Height mm 455	Depth mm 550	Oven Litres		
	Width were	Lloight mm	Donth mm	Over Litres		
Net capacity 32 litres - gross 38 litres	<ul><li> Pressurised ventilation</li><li> 6 oven cooking functions</li></ul>		<ul><li>Circular</li><li>1500 W</li></ul>	glass plate		
Digital display	or weight	Automatic defrost by time		<ul> <li>Child Safety Lock</li> <li>Glass drip pan and trivel</li> </ul>		
6 levels of microwave cooking						
Combi microwave oven		<ul> <li>Collapsible 1500 W grill</li> <li>1000 W microwave</li> </ul>		natic cooking		

60cm Slim 645 Built-In Combi-Microwave

### Colours

Stainless Steel

Trim
Stainless Steel

## 

### 60cm Warming Drawer

615SL-WD



Colours

Stainless Steel

Trim Stainless Steel

#### Features

Cooker Dimensions	596	143	550		
	Width mm	Height mm	Depth mm	Oven Litres	
<ul> <li>Telescopic drawer with anti-slide material</li> </ul>	between 40°C - 80°C • On/off light		<ul> <li>Perfect and foo</li> </ul>	for keeping plate d warm	
<ul> <li>Warming Drawer</li> </ul>	Adjustable temperature		• 400 W		

## 60cm Roma Single Built-In Oven

# 

Child safety lock

pan

• 3400 W

• 2 wire shelves and grill

600WE3



#### Features

۰	E3 digital oven temperature control
۰	Temperature range from 30°C to 300°C

- 9 cooking functions
- Programmable oven timer

#### Accessories

Telescopic sliding oven shelves

# Colours Stainless Steel

White

Trim
Stainless Steel

	Width mm	Height mm	Depth mm	Oven Litres
Cooker Dimensions	596	596	550	
Main Oven Internal Dimensions	440	350	450	53.4

• Fascia cooling fan keeps

• Quick start rapid heat up

controls cool

Halogen oven light

touch oven door

Triple-glazed, cool to

## 60cm Milano Single Built-In Oven

600CE3



#### Features

- E3 digital oven temperature control
- Temperature range from 30°C to 300°C
- 9 cooking functions
- Programmable oven timer

## Quick start rapid heat up Halogen oven light

Triple-glazed, cool to touch oven door

controls cool

Fascia cooling fan keeps

ILVE (i

- Child safety lock
- 2 wire shelves and grill pan
- 3400 W

Colours

Colours	
Stainless Steel	Matt Black
White	Cream
Burgundy	Blue
Green	Copper
Trim	
Chrome	Brass
Antique Bronze	

### Accessories

Telescopic sliding oven shelves

	Width mm	Height mm	Depth mm	Oven Litres
Cooker Dimensions	596	596	550	
Main Oven Internal Dimensions	440	350	450	53.4

Built-in hobs

Hoods

Dimensions

ILVE

## 60cm Roma Single Built-In Pyrolytic Oven

• Fascia cooling fan keeps

• Quick start rapid heat up

Double speed cooling

Halogen oven light

controls cool

function

-			-
			07770
	11	THUL	

Trim

Stainless Stee

#### Features

۰	Self-cleaning pyrolytic function at 470°C
٠	9 cooking functions
٠	E3 digital oven

temperature control Touch control

digital display with programmable timer

#### Accessories

Telescopic sliding oven shelves

	Width mm	Height mm	Depth mm	Oven Litres
Cooker Dimensions	596	596	550	
Main Oven Internal Dimensions	440	350	450	53.4

#### 70cm Roma Single Built-In Oven **ILVE**

#### 700WE3

Colours

Stainless Ste



#### Colours Trim Stainless S

teel			

Features

E3 digital oven temperature control Temperature range from 30°C to 300°C

9 cooking functions

Programmable oven timer

#### Accessories

Telescopic sliding oven shelves

	Width mm	Height mm	Depth mm	Oven Litres
Cooker Dimensions	697	596	550	
Main Oven Internal Dimensions	540	350	450	67.3

### • Quadruple-glazed, cool to

600WPY

- touch oven door
- Child safety lock
- 2 wire shelves and grill pan
- 3500 W

#### controls cool • Quick start rapid heat up

Halogen oven light

Fascia cooling fan keeps

- Triple-glazed, cool to touch oven door
- ۰ Child safety lock
- 2 wire shelves and grill ۰ pan
- Rotisserie fitting •
- 3400 W

## **i**).ILVE

### 70cm Milano Single Built-In Oven



#### Features

Accessories

<ul> <li>E3 digital oven temperature cor</li> </ul>		Fascia cooling fan keeps controls cool
<ul> <li>Temperature rar</li> </ul>	ige from •	Quick start rapid heat up
30°C to 300°C	0	Halogen oven light
<ul> <li>9 cooking functi</li> </ul>	ons	Triple-glazed cool to

Telescopic sliding oven shelves

Programmable oven timer

#### • Quick start rapid heat up Halogen oven light Triple-glazed, cool to touch oven door

### Child safety lock

• 2 wire shelves and grill

700CE3

- pan
- Rotisserie fitting
- 3400 W

#### Colours

Stainless Steel	Matt Black
White	Cream
Burgundy	Blue
Green	Copper
Trim	
Chrome	Brass
Antique Bronze	

	Width mm	Height mm	Depth mm	Oven Litres
Cooker Dimensions	697	596	550	
Main Oven Internal Dimensions	540	350	450	67.3

## **i**)ILVE

## 80cm Roma Single Built-In Oven

0	C
677777	
	11-1

Trim

Stainless Steel

#### Features

- E3 digital oven temperature control Temperature range from
- 30°C to 300°C
- 9 cooking functions •
- Programmable oven timer •
- Fascia cooling fan keeps controls cool • Quick start rapid heat up Halogen oven light
- Triple-glazed, cool to
- touch oven door

800WE3

- Child safety lock
- 2 wire shelves and grill pan
- Rotisserie fitting •
- 3400 W

#### Accessories

Telescopic sliding oven shelves ۰

	Width mm	Height mm	Depth mm	Oven Litres
Cooker Dimensions	769	596	550	
Main Oven Internal Dimensions	640	350	450	78.6

	-
7	6
1	U

Hoods

#### **ILVE** 90cm Roma Single Built-In Oven

900WE3

Matt Black



#### Features

•

.

۰	E3 digital oven temperature control
٠	Temperature range from 30°C to 300°C

9 cooking functions

Accessories

Programmable oven timer

Telescopic sliding oven shelves

- Fascia cooling fan keeps controls cool Quick start rapid heat up . Halogen oven light
- Triple-glazed, cool to touch oven door
- Child safety lock
- . 2 wire shelves and grill pan
- Rotisserie fitting •

Child safety lock

Rotisserie fitting

2 wire shelves and grill

•

.

.

pan

3400 W

• 3400 W

Colours	Trim
Stainless Steel	Stainless Steel
White	)

	Width mm	Height mm	Depth mm	Oven Litres
Cooker Dimensions	896	596	550	
Main Oven Internal Dimensions	640	350	450	78.6

#### ILVE 90cm Milano Single Built-In Oven

Fascia cooling fan keeps

Quick start rapid heat up

controls cool

Halogen oven light

touch oven door

Triple-glazed, cool to

#### 900CE3



#### Features

- E3 digital oven temperature control Temperature range from
- 30°C to 300°C .
- 9 cooking functions
- Programmable oven timer

#### Accessories

Telescopic sliding oven shelves .

	Width mm	Height mm	Depth mm	Oven Litres
Cooker Dimensions	896	596	550	
Main Oven Internal Dimensions	640	350	450	78.6

#### Colours



## **i**) ILVE

### 90cm Slim Touch Control Single Built-In Oven

900SLTCE3

D900WE3

2 wires shelves and a grill

pan in the left hand oven

Rotisserie fitting, 1 wire

right hand oven

• 5100 W

shelf and grill pan in the

.

1	
1	
1	DEPENDENCE IN THE
1	

#### Features

- Touch control digital display
- E3 digital oven temperature control
- Temperature range from 30°C to 300°C
- . 10 cooking functions
- Oven temperature probe
- Programmable oven timer Child safety lock • Fascia cooling fan keeps controls cool Quick start rapid heat up Halogen oven light Triple-glazed, cool to
  - 2 wire shelves and grill pan Rotisserie . A Rated
  - 2900 W

Colours

Stainless St

Trim	

Accessories

Telescopic sliding oven shelves •

	Width mm	Height mm	Depth mm	Oven Litres
Cooker Dimensions	896	596	550	
Main Oven Internal Dimensions	640	350	450	78.6

touch oven door

## (i) ILVE

90cm Roma	Twin	<b>Built-In</b>	Oven
-----------	------	-----------------	------



#### Colours

Trim Stainless Steel

- E3 digital oven . temperature control
- Temperature range from 30°C to 300°C
- 9 cooking functions in the . left hand oven
- 5 Cooking functions including rotisserie in the right hand oven

#### Accessories

Telescopic sliding oven shelves •

	Width mm	Height mm	Depth mm	Oven Litres
Cooker Dimensions	896	596	550	
Left Oven Internal Dimensions	440	350	450	53.4
<b>Right Oven Internal Dimensions</b>	260	350	450	30.8

Programmable oven timer

Fascia cooling fan keeps

• Quick start rapid heat up

Triple-glazed, cool to

controls cool

.

Halogen oven light

touch oven doors

Child safety lock

Hoods

## 90cm Milano Twin Built-In Oven ILVE

#### D900NE3

Colours



#### Features

- E3 digital oven temperature control
- Temperature range from 30°C to 300°C
- 9 cooking functions in the left hand oven
- 5 Cooking functions including rotisserie in the right hand oven

Telescopic sliding oven shelves

Accessories

- Programmable traditional analogue style oven timer
- Fascia cooling fan keeps controls cool
- Quick start rapid heat up
- Halogen oven light
- Triple-glazed, cool to touch oven doors
- Child safety lock
- 2 wire shelves and grill pan the left hand oven
- Rotisserie fitting, 1 wire shelf and grill pan in the right hand oven
- 5100 W

Stainless Steel	Matt Black
White	Cream
Burgundy	Blue
Green	Copper
Trim	
Chrome	Brass
Antique Bronze	

	Width mm	Height mm	Depth mm	Oven Litres
Cooker Dimensions	896	596	550	
Left Oven Internal Dimensions	440	350	450	53.4
<b>Right Oven Internal Dimensions</b>	260	350	450	30.8

## 60cm Freestanding Multifunction Pizza Oven ILVE

A645LZE4

		Features				
	Carlos Ca	<ul> <li>Freestanding with sealed stainless steel outer body</li> <li>E3 digital oven temperature control</li> <li>Special pizza function - creates the perfect settings to cook fresh Italian style pizzas</li> </ul>	30°C to 40 Double sp motor 10 cooking Programm Fascia coo controls c	g functions able oven timer bling fan keeps	<ul> <li>Quadru touch o</li> <li>Child sa</li> <li>Pizza co furniture steel piz</li> </ul>	n oven light ple-glazed, cool to ven door afety lock boking oven e with stainless zza paddle nelf and grill pan
Colours	Trim		Width mm	Height mm	Depth mm	Oven Litres
Stainless Steel	Stainless Steel	Cooker Dimensions	596	455	550	
		Main Oven Internal Dimensions	440	230	450	35.1

# **Built in hobs**



HP1265FD



### 120cm Professional Gas Hob - 6 Burner Fry Top

- Robust, professional style build quality
- Sits on top of kitchen cabinetry
- Solid stainless steel Fry Top griddle
- Individual cast-iron pan supports
- Unique solid brass burners
- Metal controls
- Automatic one-handed ignition
- Flame failure devices
- LPG convertible

Accessories

Features

Cast-iron griddles

#### **Burner specifications**

- 1 × Dual Control Wok Burner 0.37kW to 5kW
- 1 × Wok Burner 4.3 kW
- 1 × Fish-kettle Burner 3.1kW
- 3 × Medium Burners 2.6kW
- 1 × Small Burner 1.7kW

## 

0



#### Features

- Robust, professional style build quality
- Sits on top of kitchen cabinetry
- Individual cast-iron pan supports
- Unique solid brass burners
- Metal controls

HP12657D

ignitionFlame failure devices

Automatic one-handed

LPG convertible

.

#### Accessories

Cast-iron griddles

#### **Burner specifications**

- 1 × Dual Control Wok Burner 0.37kW to 5kW
- 1 × Wok Burner 4.3 kW
- 1 × Fish-kettle Burner 3.1kW
- 3 × Medium Burners 2.6kW
- 1 × Small Burner 1.7kW

### 90cm Professional Gas Hob - 4 Burner Fry Top

# **ILVE**

#### HP965FD



#### Features

- Robust, professional style build quality
- Sits on top of kitchen cabinetry
- Solid stainless steel Fry Top griddle

#### Accessories

۰ Cast-iron griddles

#### **Burner specifications**

- 1 × Dual Control Wok Burner 0.37kW to 5kW
- 1 × Fish-kettle Burner 3.1kW
- 2 × Medium Burners 2.6kW
- 1 × Small Burner 1.7kW

## 90cm Professional Gas Hob - 6 Burner

#### HP9656D



#### Features

- Robust, professional style build quality
- Sits on top of kitchen cabinetry
- Individual cast-iron pan supports

Individual cast-iron pan

• Unique solid brass

supports

burners

Metal controls

- burners
- Metal controls
- Accessories
- Cast-iron griddles

#### **Burner specifications**

- 1 × Dual Control Wok Burner- 0.37kW to 5kW
- 3 × Medium Burners 2.6kW
- 2 × Small Burner 1.7kW

- Unique solid brass

- Automatic one-handed ignition • Flame failure devices
- LPG convertible

- ILVE (i
- Automatic one-handed ignition
- Flame failure devices .
- LPG convertible

Built-in hobs

XLPT90FD

## **(i)**ILVE



#### Features

- Flush fitting design
- 8mm thick stainless steel Fry Top
- Individual cast-iron pan supports

#### Accessories

Cast-iron griddles

#### **Burner specifications**

- 1 × Dual Control Wok Burner 0.37kW to 5kW
- 1 × Fish-kettle Burner 3.1kW
- 2 × Medium Burners 2.6kW
- 1 × Small Burner 1.7kW

• Unique solid brass burners

90cm Roma Flush Gas Hob - 4 Burner Fry Top

- Metal controls
- Automatic one-handed ignition
- Flame failure devices
- LPG convertible

120cm Roma Gas Hob - 4 Burner

#### Features

- Horizontal design .
  - Side-located controls
- Individual cast-iron pan supports
- burners
- Metal controls

• Unique solid brass

- HP1230D
- Automatic one-handed ignition
- Flame failure devices .
- LPG convertible

#### Accessories

Cast-iron griddles

#### **Burner specifications**

- 1 × Dual Control Wok Burner 0.37kW to 5kW
- 2 × Medium Burners 2.6kW
- 1 × Small Burner 1.7kW

#### **Colours available**

Stainless Steel

Controls

Stainless Steel



44	10	+	-	1000	-	-	

83

## 90cm Roma Gas Hob - 4 Burner Fry Top

#### HP95FD



#### **Colours available**

Stainless Steel

#### Controls

Stainless Steel

#### Features

- 8mm thick stainless steel Fry Top Individual cast-iron pan
- Unique solid brass burners
  - Metal controls

#### Automatic one-handed ignition

**ILVE** 

- Flame failure devices
- LPG convertible

#### Accessories

supports

Cast-iron griddles

#### **Burner specifications**

- 1 × Dual Control Wok Burner 0.37kW to 5kW
- 1 × Fish-kettle Burner 3.1kW
- 2 × Medium Burners 2.6kW
- 1 × Small Burner 1.7kW

90cm Roma Gas Hob - 5 Burner Fish

#### HP95PD



#### **Colours available**

Stainless Steel

#### Controls

Stainless Steel

#### Features

- Central fish-kettle burner
- Individual cast-iron pan supports
- Unique solid brass
- burners
- Metal controls

#### Accessories

- Cast-iron griddles
- Stainless steel Fry Top G/419/06

#### **Burner specifications**

- 1 × Dual Control Wok Burner 0.37kW to 5kW
- 1 × Fish-kettle Burner 3.1kW
- 2 × Medium Burners 2.6kW
- 1 × Small Burner 1.7kW



- Automatic one-handed ignition
- Flame failure devices
- LPG convertible

HP95D

## 



## 90cm Roma Gas Hob - 5 Burner Wok Fry Top

#### Features

Individual cast-iron pan supports

Unique solid brass

 Metal controls Automatic one-handed

ignition

- Flame failure devices
- LPG convertible

#### Accessories

burners

Cast-iron griddles •

#### **Burner specifications**

- 1 × Dual Control Wok Burner 0.37kW to 5kW
- 2 × Medium Burners 2.6kW
- 2 × Small Burner 1.7kW

## **i** ILVE



#### **Colours available**

Stainless Steel

Controls

Stainless Steel

### 70cm Roma Gas Hob - 5 Burner Wok

#### Features

- Individual cast-iron pan
  - supports
  - Unique solid brass burners

#### Accessories

- 1 × Dual Control Wok Burner 0.37kW to 5kW
- 2 × Medium Burners 2.6kW
- 2 × Small Burner 1.7kW

- Metal controls Automatic one-handed ignition
- Flame failure devices

HP75D

LPG convertible

Cast-iron griddles •

#### **Burner specifications**

### 60cm Roma Gas Hob - 4 Burner

#### HP65D



#### **Colours** available

Stainless Steel

#### Controls

#### Features

- Individual cast-iron pan supports Unique solid brass
  - burners

#### Accessories

Cast-iron griddles •

#### **Burner specifications**

- 1 × Dual Control Wok Burner 0.37kW to 5kW
- 1 × Medium Burners 2.6kW
- 2 × Small Burner 1.7kW

Metal controls

Unique solid brass

burners

Metal controls

- Automatic one-handed ignition
- Flame failure devices

ILVE

LPG convertible

90cm Moderna Gas Hob - Fry Top

H90FCV



#### **Colours** available

Stainless Steel

#### Controls

Stainless Steel

- Features
- 8mm thick stainless steel
- Fry Top
- Cast-iron pan supports

#### **Burner specifications**

- 1 × Wok Burner 4.3kW
- 1 × Fish-kettle Burner 3.1kW •
- 1 × Medium Burners 2.6kW
- 2 × Small Burner 1.7kW

ILVE

- Automatic one-handed . ignition Flame failure devices .
- LPG convertible

86

Hoods

90cm Milano Gas Hob - Fry Top

Dimensions

H90FCV

## **(i)**ILVE

#### **Colours Available**

Stainless Steel	Matt Black
White	Cream
Burgundy	Blue
Green	Copper
Controls	
Controls	Brass
	Brass

#### Features

- 8mm thick stainless steel Fry Top Cast-iron pan supports
- Unique solid brass burners Metal controls
- Automatic one-handed ignition
- Flame failure devices
- LPG convertible

#### **Burner specifications**

- 1 × Wok Burner 4.3kW
- 1 × Fish-kettle Burner 3.1kW
- 1 × Medium Burners 2.6kW
- 2 × Small Burner 1.7kW .

# 

### . Unique solid brass burners

### 90cm Moderna Gas Hob - 6 Burner

### H906CV

#### Features

- Cast-iron pan supports
- Metal controls
- Automatic one-handed ignition
- Flame failure devices
- LPG convertible

#### **Burner specifications**

- 1 × Wok Burner 4.3kW
- 2 × Medium Burners 2.6kW •
- 3 × Small Burner 1.7kW .

#### **Colours available**

Stainless Steel

Controls

Stainless Steel

87

### 90cm Milano Gas Hob - 6 Burner

#### H906CNV



#### **Colours Available**

Stainless Steel	Matt Black
White	Cream
Burgundy	Blue
Green	Copper
Controls	
Controls Chrome	Brass
	Brass

#### Features

Cast-iron pan supports

**Burner specifications** • 1x Wok Burner - 4.3kW • 2x Medium Burners - 2.6kW • 3x Small Burner - 1.7kW

- Unique solid brass • burners
- Metal controls

 Automatic one-handed ignition

#### Flame failure devices

ILVE

LPG convertible

70cm Moderna Gas Hob - 5 Burner

# ILVE

00

#### **Colours** available

Stainless Steel

#### Controls

H70CV

Stainless Steel

#### Features

- Cast-iron pan supports .
- Unique solid brass burners

#### **Burner specifications**

- 1 × Wok Burner 4.3kW
- 2 × Medium Burners - 2.6kW
- 2 × Small Burner 1.7kW
- Metal controls
- Automatic one-handed ignition
- Flame failure devices
- LPG convertible

70cm Milano Gas Hob - 5 Burner

H70CNV

## 



#### **Colours Available**

Stainless Steel	Matt Black
White	Cream
Burgundy	Blue
Green	Copper
Controls	
Controls Chrome	Brass
	Brass

#### Features

- Cast-iron pan supports
- Unique solid brass
- Metal controlsAutomatic one-handed ignition
- Flame failure devices
- LPG convertible

#### Accessories

burners

Cast-iron griddles

#### **Burner specifications**

- 1 × Wok Burner 4.3kW
- 2 × Medium Burners 2.6kW
- 2 × Small Burner 1.7kW

## 



#### **Colours available**

Stainless Steel

Controls

Stainless Steel

### 60cm Moderna Gas Hob - 4 Burner

#### H60CV

#### Features

burners

- Cast-iron pan supportsUnique solid brass
- Metal controls
- Automatic one-handed ignition
- Flame failure devices
- LPG convertible

#### **Burner specifications**

- 1 × Wok Burner 4.3kW
- 1 × Medium Burners 2.6kW
- 2 × Small Burner 1.7kW

### 60cm Milano Gas Hob - 4 Burner

H60CV



#### **Colours Available**

Stainless Steel	Matt Black
White	Cream
Burgundy	Blue
Green	Copper
Controls	
	Brass
Controls	Brass

## 90cm 5 Zone Induction Hob

#### KHVI90TC



#### **Features**

Features

burners

Unique solid brass

**Burner specifications**  1 × Wok Burner - 4.3kW 1 × Medium Burners - 2.6kW • 2 × Small Burner - 1.7kW

- Induction ceramic hob •
  - Touch control
- Boost function •
- Pan detection .
  - - Overheat protection

Child safety lock

Liquid overflow protection

• Timer with automatic stop

### Induction Zone Specifications

- 1 Zone Ø 260mm 2.6kW (3.7kW Boost)
- 1 Zone Ø 145mm 1.4kW (2.2kW Boost)
- 2 Zones Ø 180mm 1.85kW (3kW Boost)
- 2 Octaganol Zones 2.1kW (3.7kW Boost)
- Max Power 11.1kW

## 60cm 4 Zone Induction Hob

### KHVI60TC



#### Features

- Induction ceramic hob .
  - Touch control
- Boost function

#### **Induction Zone Specifications**

- 2 Zones Ø 210mm 1.5kW (2kW Boost)
- 2 Zones Ø 145mm 1.2kW (1.6kW Boost) •
- Max Power 7.2kW

 Automatic one-handed ignition

#### • Flame failure devices

LPG convertible

- Residual Heat indicator
- . Pause function
- Keep-warm function
- Bridge function

- · Timer with automatic stop
- Overheat protection
- Residual Heat indicator

ILVE

### Child safety lock Liquid overflow protection

Pan detection





ILVE





Hoods

H30PF\

H30V

## **(i)**ILVE



## **(i)**ILVE

#### **Features**

- 8mm thick stainless steel Fry Top griddle
- Flame failure device
- Robust solid brass burner Metal controls
- One handed, automatic ignition

**Domino Gas Fry Top** 

#### **Burner specifications**

- 1 × Fish-kettle burner 3.1kW
- **Domino Gas 2 Burners**

•



#### •

•

**Features** 

Cast-iron pan supports Flame failure devices

**Burner specifications** • 1 × Medium burner - 2.6kW 1 × Small burner - 1.7kW

 Robust solid brass burners Metal controls ۰

One handed, automatic ignition

# **(i)**ILVE

**(i)** ILVE



### **Domino Gas Dual Burner Wok**

### H30DV

H30PV

#### Features

- Dual control burner
- Cast-iron pan support •
- Flame failure device
  - Robust solid brass burner
- Metal controls
- One handed, automatic ignition

#### **Burner specifications**

1 x Dual Control Wok Burner - 0.37kW - 4.5kW

### **Domino Gas Fish Kettle**

4	Features	
1	<ul><li>Cast-iron pan support</li><li>Flame failure device</li></ul>	<ul><li> Robust solid brass burner</li><li> Metal controls</li></ul>
4	Burner specifications	

1 × Fish-kettle burner - 3.1kW

- One handed, automatic
  - ignition

### **Domino Electric Griddle**

### H31



#### Features

Cast iron electric griddle

#### **Burner specifications**

1 × 2.3kW electric plate

### **Domino Electric Barbecue**

#### H30B



#### Features

- Low profile 3cm deep Removable fat drip tray
- 12 temperature settings

Volcanic rock

Cast-iron ribs

#### **Burner specifications**

1.91kW energy regulator

### **Domino Electric Fryer**

H30F



#### Features

- 2-2.5 litre capacity .
- 1Kg basket capacity
- Removable Stainless Steel . oil container that can be stored in the refrigerator
- Thermostatically controlled
- Stainless Steel oil container lid

**Burner specifications** 

• 2.3kW

### **Domino 2 Zone Induction**

HVI32



#### **Features**

 Knob control Digital display Stainless Steel body

#### **Burner specifications**

Two Induction Zones: Ø 180 -1400W .





ILVE



ILVE (i)

# Hoods



Built-in appliances

Built-in hobs

Colours
Stainless Stee

Dimensions

### **Modern Hood**

AGQ



#### Features

- Wall mounted
- 4 motor speeds
- Available in ducted or recirculating mode
- Adjustable and delayed selfswitching off
- Halogen lights with adjustable intensity
- Warning light for filter maintenance
- To be installed at a minimum of 65cm from the hob
- To be installed with Ø150mm rigid plastic or aluminium flexible ducting (not supplied)
- 360 W 220-240V 50/60 Hz
- 1000 m3h 470 Pa

#### Accessories

- Remote control (A/301/00)
- Charcoal filters to recirculate (G/076/09)
- Stainless steel back panel with ladle bracket

### Specifications

Speed	Watts	Pressure	Air Capacity - m <sup>3</sup> h	Noise Level (db)
Speed 1	109	346.1	360	42
Speed 2	148	451.1	480	46
Speed 3	212	496.3	600	52
Speed 4	346	531.4	1000	66

#### Dimensions

Length (mm)	Chimney ( mm)	CODE Code	Back panel (with Ladle Bracket)	800 mm Chimney Extension
600	330	AGQ60	AP4-60	A/017/26/08
700	330	AGQ70	AP4-70	A/017/26/08
800	330	AGQ80	AP4-80	A/017/26/08
900	330	AGQ90	AP4-90	A/017/26/08
1000	330	AGQ100	AP4-100	A/017/26/08
1100	400	AGQ110	AP4-110	A/017/27/08
1200	400	AGQ120	AP4-120	A/017/27/08
1500	400	AGQ150	AP4-150	A/017/27/08

## **Traditional Hood**

## 

AG



#### Colours



AG80 and AG110 only available in Stainless Steel

#### Features

• Wall mounted

- 4 motor speeds
- Available in ducted or recirculating mode
- Aluminium grease filters
- Adjustable and delayed selfswitching off
- Halogen lights with adjustable intensity
- Warning light for filter maintenance
- To be installed at a minimum of 65cm from the hob
- To be installed with Ø150mm rigid plastic or aluminium flexible ducting (not supplied)
- 360 W 220-240V 50/60 Hz
- 1000 m3h 470 Pa

#### Accessories

- Remote control (A/301/00)
- Charcoal filters to recirculate (G/076/09)
- Stainless steel back panel with ladle bracket

### **Specifications**

Speed	Watts	Pressure	Air Capacity - m <sup>3</sup> h	Noise Level (db)	
SPEED 1	109	346.1	360	42	
SPEED 2	148	451.1	480	46	
SPEED 3	212	496.3	600	52	
SPEED 4	346	531.4	1000	66	

#### Dimensions

Length (mm)	Chimney ( mm)	CODE Code	Back panel (with Ladle Bracket)	800 mm Chimney Extension
600	250	AG60	AP4-60	A/017/23/colour
700	250	AG70	AP4-70	A/017/23/colour
800	250	AG80	AP4-80	A/017/23/colour
900	250	AG90	AP4-90	A/017/23/colour
1000	250	AG100	AP4-100	A/017/23/colour
1100	400	AG110	AP4-110	A/017/20/colour
1200	400	AG120	AP4-120	A/017/20/colour
1500	400	AG150	AP4-150	A/017/20/colour

Built-in appliances

Built-in hobs

Hoods

### **Classic Hood**



#### Features

- Wall mounted
- 4 motor speeds
- Available in ducted or recirculating mode
- Halogen Lights
- To be installed a minimum of 65cm from the hob
- To be installed with Ø150mm rigid plastic or aluminium flexible ducting (not supplied)
- 600 m<sup>3</sup>h –

#### Accessories

- Remote control (A/301/00)
- Charcoal filters to recirculate (G/076/09)
- Stainless steel back panel with ladle bracket

#### Specifications

Max Aspiration	650m <sup>3</sup> h
Max Noise Level	56 db
Air Outlet	150 mm
Lighting	2 x Halogen Lights

Speed	Watts	Air Capacity - m <sup>3</sup> h	Noise Level (db)
SPEED 1	122	261	42
SPEED 2	151	381	47
SPEED 3	187	510	52
SPEED 4	214	640	56

#### Dimensions

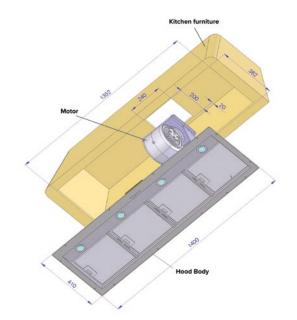
Model	Length (mm)	
AGK90	900	
AGK100	1000	

AGK

## **Integrated Hood**

## 

IAG



#### Features

Integrated

- 4 motor speeds
- Available in ducted or recirculating mode
- Adjustable and delayed selfswitching off
- Halogen Lights with adjustable intensity
- Warning light for filter maintenance
- To be installed a minimum of 65cm from the hob
- To be installed with Ø150mm rigid plastic or aluminium flexible ducting (not supplied)
- 360 W 220-240V 50/60 Hz
- 1000 m3h 470 Pa

#### Accessories

Remote control (A/301/00)

Colours
Stainless Stee

Charcoal filters to recirculate (G/076/09)

#### **Specifications**

Speed	Watts	Pressure	Air Capacity - m <sup>3</sup> h	Noise Level (db)
SPEED 1	109	346.1	360	42
SPEED 2	148	451.1	480	46
SPEED 3	212	496.3	600	52
SPEED 4	346	531.4	1000	66

#### Dimensions

Depth ( mm)	CODE Code	
410	IAG90	
410	IAG120	
410	IAG150	
	410 410	410 IAG90 410 IAG120

**(i)**ILVE

Built-in appliances

Built-in hobs

Hoods

Dimensions

## **Majestic Hood**





#### Features

- Wall mounted
- 4 motor speeds
- 2 175W Infrared spotlights for warming food. (1 spotlight on AM70)
- Available in ducted or recirculating mode
- Aluminium grease filters
- Adjustable and delayed selfswitching off
- Halogen lights with adjustable intensity
- Warning light for filter maintenance
- To be installed at a minimum of 65cm from the hob
- To be installed with Ø150mm rigid plastic or aluminium flexible ducting (not supplied)
- 360 W 220-240V 50/60 Hz
- 1000 m3h 470 Pa

#### Accessories

- Remote control (A/301/00)
- Charcoal filters to recirculate (G/076/09)
- Stainless steel back panel with ladle bracket
- Plate support rack

### Specifications

Speed	Watts	Pressure	Air Capacity - m <sup>3</sup> h	Noise Level (db)	
SPEED 1	109	346.1	360	42	
SPEED 2	148	451.1	480	46	
SPEED 3	212	496.3	600	52	
SPEED 4	346	531.4	1000	66	

#### Dimensions

Length (mm)	Chimney ( mm)	CODE Code	Back panel (with Ladle Bracket)	800 mm Chimney Extension
700	280	AM70	AM4-70	A/017/19/colour
760	280	AM76	AM4-76	A/017/19/colour
911	400	AM90	AM4-90	A/017/20/colour
1000	400	AM100	AM4-100	A/017/20/colour
1216	400	AM120	AM4-120	A/017/20/colour
1511	400	AM150	AM4-150	A/017/20/colour

# Accessories



Built-in hobs

Hoods

**Telescopic Sliding Oven Trays** 

Dimensions

## 



Even when fully extended, the telescopic sliding oven tray system is a safe and convenient addition to any oven. The telescopic runners fit neatly between existing oven tray positions, allowing a possible 5 ovens shelves to be used at the same time.

Set of telescopic runners for ovens includes 3 x runners and 2x wire shelves.

#### CODEs

CODE code	Oven width	
KGS30C	30cm	
KGS40C	40cm	
KGS60C	60cm	
KGS70C	70cm	
KGS90C	80cm / 90cm	

## 

### **Plinth Kits**

**APZ Plinth Kits** - 140mm high stainless steel plinth kit in matching colours to hide the feet of Roma, Milano, Moderna and Ultimo range cookers.

**AMZ Plinth Kits** - 150mm high stainless steel plinth kit to hide the feet of Majestic Roma range cookers.

#### Colours



#### **APZ CODEs**

Cooker Width	140mm High Plinth Kit	Colours Available
P60	APZ60/140/COLOUR	Matching colours
P70	APZ70/140/COLOUR	Matching colours
P80	APZ80/140/I	Stainless Steel Only
P90, K90	APZ90/140/COLOUR	Matching colours
P100, K100	APZ100/140/COLOUR	Matching colours
P110	APZ110/140/I	Stainless steel only
P120	APZ120/140/COLOUR	Matching colours
P150	APZ150/140/COLOUR	Matching colours

#### **AMZ CODEs**

Cooker Width	150mm High Plinth Kit	Colours Available
МТ70	AMZ70/I	Stainless Steel Only
MT76	AMZ76/I	Stainless Steel Only
МТ90	AMZ90/I	Stainless Steel Only
MT100	AMZ100/I	Stainless Steel Only
MT120	AMZ120/I	Stainless Steel Only
MT150	AMZ70/I	Stainless Steel Only

### **Cast Iron Griddles**

# 



These solid cast-iron griddles are designed specifically by ILVE to fit on top of existing pan supports. Griddles are ideal for cooking foods that are usually grilled such as steaks, fish and kebabs.

The Flat Griddle is ideal for griddling drop scones, eggs and pancakes.

The Ribbed Griddle is ideally suited for searing meats such as sausages, chicken breasts and steaks.

CODE Code	Griddle	Hob Width	Fits Burners	Size (mm)
A/006/02	Ribbed Rectangle	150cm range cooker	4	280(d) x 340(w)
		100cm range cooker	4	
		120cm professional hob	4	
		100cm professional hob	4	
A/006/08	Flat Rectangle	150cm range cooker	4	280(d) x 340(w)
		100cm range cooker	4	
		120cm professional hob	4	
		100cm professional hob	4	
A/006/04	Ribbed Square	150cm range cooker	2	280(d) x 285(w)
		120cm range cooker	All	
		110cm range cooker	2	
		90cm range cooker	All	
		HP65 / HP95 hobs	2	
A/006/06	Flat Square	150cm range cooker	2	280(d) x 285(w)
		120cm range cooker	All	
		110cm range cooker	2	
		90cm range cooker	All	
		HP65 / HP95 hobs	2	

## 

## Hob accessories

CODE CODE	Product Name	Description
G/419/03	Barbecue Ribbed Grill Insert	For use with Fry Top models, the ribbed insert fits perfectly into the existing Fry Top area.
G/040/01	Cloche Fry Top Cover	The Stainless steel cloche style cover is designed for Teppanyaki style cooking on the Fry Top.
A/484/01	Solid Wood Chopping Board	The 30mm thick solid wood chopping board fits snugly into the Fry Top area.
G/002/01	Stainless Steel Bain Marie Basins	For use with Fry Top models, the bain marie kit requires the use of the Fish Burner pan supports. The kit includes 3 baskets with lids in one container to provide bain marie style heating.
G/002/01	Stainless Steel Steam Basins	For use with Fry Top models - the steam basin kit is composed of 2 containers with lids.
A/092/34	Wok Support	Cast-iron wok support to cradle traditional style woks.
G/419/08	Fry Top for 2 Zone Induction	Specialy designed stainless steel Fry Top to be used with range cookers with 2 central induction zones.

Built-in hobs

Hoods

Dimensions

## 

Stay	clean	oven	liners
------	-------	------	--------

CODE CODE	Product Name	Description
G/170/18	Stay clean liner 30cm	Catalytic stay clean oven liners. The liners are activated
G/170/24	Stay clean liner 40cm	at 200°C at which point any food or grease residues in the oven is burnt away so that it can be easily swept out
G/170/22	Stay clean liner 60cm	of the oven. Suitable for built-in ovens and the Ultimo
G/170/23	Stay clean liner 90cm	and Moderna range cookers.

# 

## **Oven** accessories

**Back Panels** 

CODE CODE	Product Name	Description
G/002/03	Steam Cooking Basin Set 60/70cm oven	Stainless steel basins with lids designed to enable steam cooking within the oven. Ideal for cooking fish
G/002/05	Steam Cooking Basin Set 80/90cm oven	and vegetables.

# 



#### **AP4 Back panel**

Suitable for use with Roma, Milano, Moderna and Ultimo range cookers.

Cooker Width	Back panel CODE
P60	AP4-60
P70	AP4-70
P80	AP4-80
P90, K90	AP4-90
P100, K100	AP4-100
P110	AP4-110
P120	AP4-120
P150	AP4-150

### AM4 Back panel

Suitable for use with Majestic range cookers.

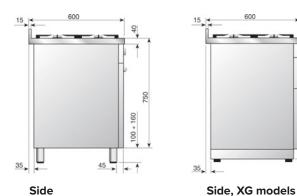
Cooker Width	Back panel CODE
M70	AM4-70
M76	AM4-76
M90	AM4-90
M100	AM4-100
M120	AM4-120
M150	AM4-150
P120	AP4-120
P150	AP4-150



#### Plate Support Rack A/092/23

The support rack is designed to be used in conjunction with the Majestic cooker hood. The rack hangs from the ladle bracket and can keep food warm under the infrared spotlights.

# Roma, Milano, Moderna and Ultimo



1500 8 0:0000000 00000: 750 100 + 160 L

150cm PW150 / PN150



120cm Twin 60/60 PDW120 / PDN120



110cm XG PTW110 / PTN110 / PTQ110



120cm Twin 70/40 PSW120 / PSN120

4

746

10



100cm PDW100 / PDN100 PD100 / KD100



120cm Twin 90/30 PW120 / PN120



100cm XG PTW100 / PTN100 / PTQ100 KT100

#### 104

Built-in hobs

## 

### Roma, Milano, Moderna and Ultimo



**90cm Twin** PDW90 / PDN90 PD90 / KD90



#### **80cm** PW80 / PN80



70cm Twin PDW70 / PDN70



**60cm** PW60 / PN60



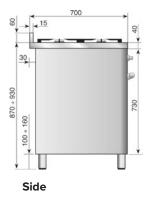
**90cm** PW90 / PN90 P90



**70cm** PW70 / PN70

## **Majestic Roma**

## 









**120cm Twin 70/40** MTS120



**100cm** MTD100



**120cm Twin 90/30** MT120



**90cm** MT90



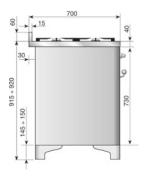
**76cm** MT76



Hoods

## 

### **Majestic Milano**



Side



#### **150cm** M150



**120cm Twin 70/40** MS120



MD100



**120cm Twin 90/30** M120



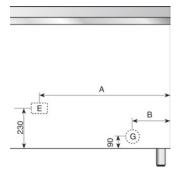
**90cm** M90



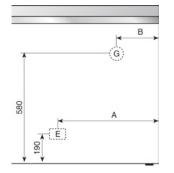
**76cm** M76



## Gas and Electric — Roma, Milano, Moderna and Ultimo



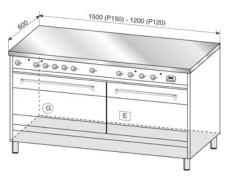
Rear



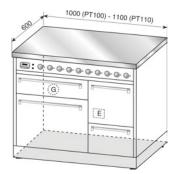
Rear, XG models

MODEL	A (mm)	B (mm)
P60 / PD120	480	160
P70	530	220
PD70	530	240
P80	680	200
P90 / P120 / P150	750	200
PD90 / PD100	480	200
PS120	590	250
PT100	480	190
PT110	530	250

ILVE



**150cm / 120cm** P150 / P120



**110cm XG / 100cm XG** PT110 / PT100



**100cm / 90cm** PD100 / PD90



**90cm / 80cm** P90 / P80

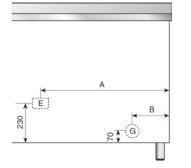


**70cm XG** PD70



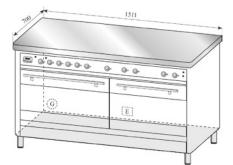
**60cm / 70cm** P60 / P70

## **ILVE** Gas and Electric — Majestic Roma and Majestic Milano



Rear

MODEL	A (mm)	B (mm)
M70 - MT70	520	200
M76 - MT76	520	200
M90 - MT90	750	200
MD100 - MTD100	460	230
M120 - MT120	700	290
MS120 - MTS120	675	230
M150 - MT150	730	220





**150cm** M150 / MT150

**120cm** M120 / MT120 / MS120 / MTS120

**100cm** M100 / MT100

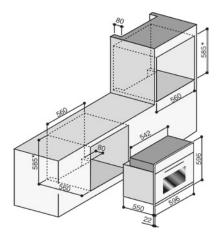


**90cm** M90 / MT90

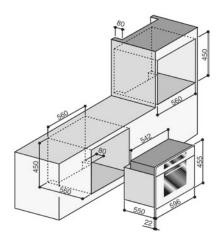


**76cm / 70cm** M76 / MT76 / M70 / MT70

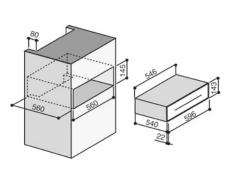
## **Built-In ovens**



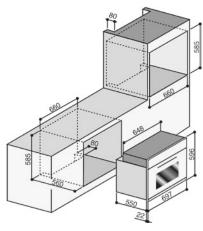
**60cm Oven** 600SLPY / 600WE3 / 600CE3 / 600WPY / 600SFTC (\*600SFTC 590mm)



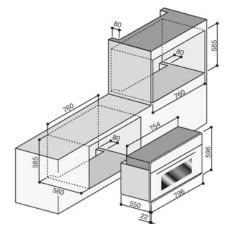
60cm 645 Slim Oven 645SLE3 / 645SLZV / 645LTKST / 645LTKCW



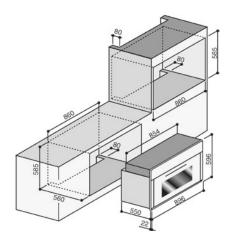
60cm Warming Drawer 615SL-WD



**70cm Oven** 700WE3 / 700CE3



80cm Oven 800WE3



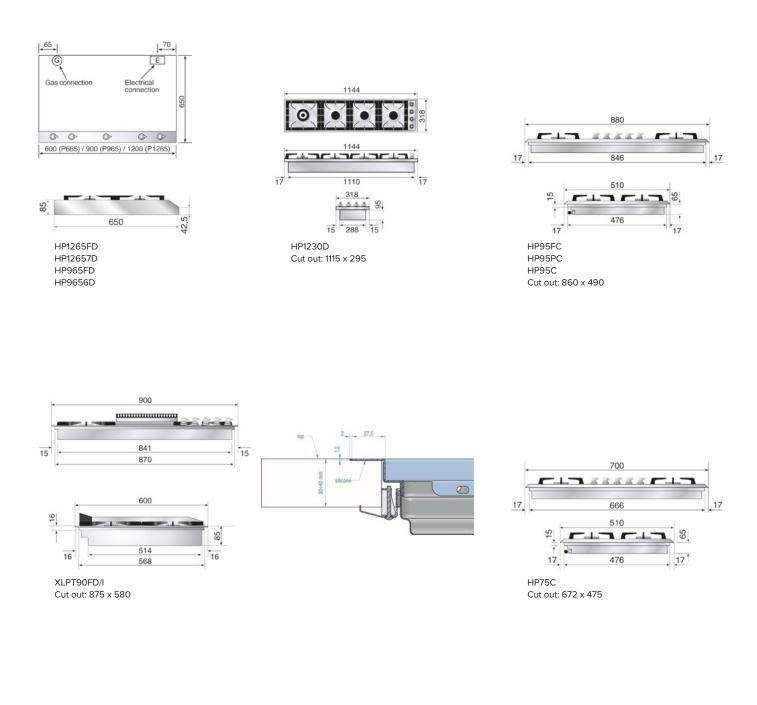
**90cm Oven** 900WE3 / 900CE3 / 900TCE3 / D900WE3 / D900NE3

Built-in hobs

Hoods

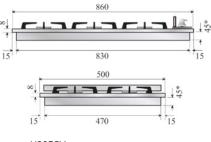
## 

### **Built-In Hobs**





HP65C Cut out: 570 x 490

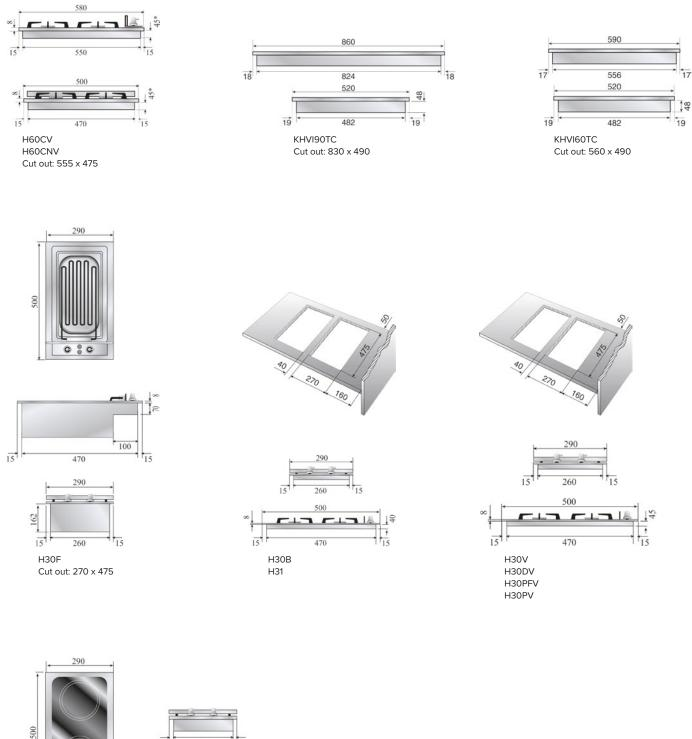


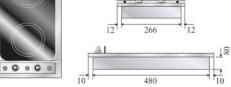
H90FCV H90FCNV H906CV H906CNV Cut out: 835 x 475



## **Built-In Hobs (continued)**







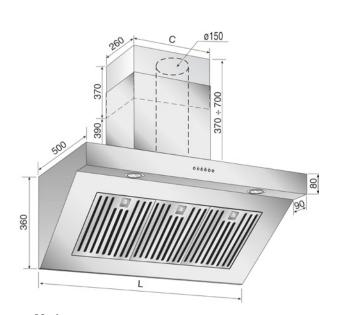
HVi32

Built-in appliances

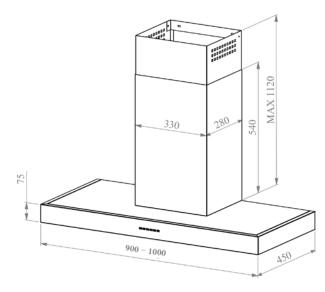
Built-in hobs

Hoods

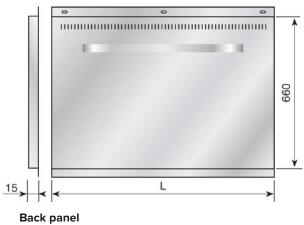
## Hoods



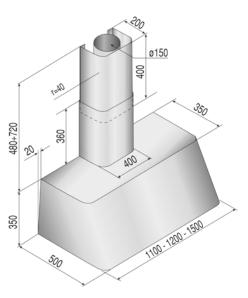
Modern AGQ



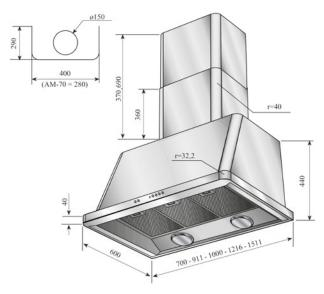




Back pane



**Traditional** AG



Majestic AM

## Notes

# 

Built-in hobs

Hoods

## 

Notes

# <u>kitchen**Ex**</u>™

ILVE appliances are exclusively supplied in the UK by KitchenEx Limited.

0845 548 3130 office@kitchenex.co.uk www.ilveappliances.co.uk